A Taxonomy for Classifying Runtime Verification Tools

Yliès Falcone · Srdan Krstić · Giles Reger · Dmitriy Traytel

the date of receipt and acceptance should be inserted later

Abstract Over the last 20 years Runtime Verification (RV) has grown into a diverse and active field, which has stimulated the development of numerous theoretical frameworks and practical tools. Many of the tools are at first sight very different and challenging to compare. Yet, there are similarities. In this work, we classify RV tools within a high-level taxonomy of concepts. We first present this taxonomy and discuss its different dimensions. Then, we survey the existing RV tools and, where possible with the support of tool authors, classify them according to the taxonomy. While the classification continually evolves, this article presents a snapshot with 60 state-of-the-art RV tools. We believe that this work is an important step in establishing a common terminology in RV and enabling a meaningful comparison of existing RV tools.

1 Introduction

Runtime Verification (RV) [24,76,78,115] (or runtime monitoring) is (broadly) the study of methods to analyse the dynamic behaviour of computational systems. The most typical analysis is to check if a given run of a system satisfies a given specification, otherwise, when possible, alter the run such that

Y. Falcone

Univ. Grenoble Alpes, CNRS, Inria, Grenoble INP, Laboratoire d'Informatique de Grenoble, 38000 Grenoble, France E-mail: ylies.falcone@univ-grenoble-alpes.fr

S Krstić

Institute of Information Security, Department of Computer Science, ETH Zürich, Switzerland

E-mail: srdan.krstic@inf.ethz.ch

G. Reger

University of Manchester, Manchester, UK E-mail: giles.reger@manchester.ac.uk

D. Traytel

Department of Computer Science, University of Copenhagen, Denmark E-mail: traytel@di.ku.dk

it does. It is this general setting (and its variants) that we consider in this article. Whilst topics such as *specification mining* or *trace visualisation* are generally considered to be within this broad field, we do not include them in our discussion.

This article presents a taxonomy of RV frameworks and tools and uses this taxonomy to classify a large number of existing tools. It thereby extends an earlier work presented at the RV 2018 conference [79]. Specifically, this article expands and refines a number of points in the taxonomy and provides additional explanations. It also significantly extends the classification from 20 to 60 tools. Most newly added tools were classified by the tool authors themselves as part of a comprehensive survey within the RV community, which we have conducted.

This work is timely for a number of reasons. Firstly, after more than 15 years of maturing, the field has reached a point where such a general view is needed. The last significant attempt at a taxonomy was in 2004 [64] and had a distinctly different focus to our own. Secondly, a number of activities, such as the runtime verification competitions [21,23,81,139], the RV-CuBES workshop [137,140], two schools dedicated to RV [54,77], and a COST action [1], which included the development of a tutorial book on the topic [22], have put the development of runtime verification tools into focus.

Contributions. This article has two main contributions:

- We present a detailed *taxonomy* that defines seven major concepts used to classify RV approaches (Section 3). Each concept is refined and explained, with areas of possible further refinement identified.
- We carry out a survey among the RV tool authors that results in the *classification* of 60 tools according to our taxonomy (Section 4). This both extends and subsumes the previous classification [79], which focused on only 20 tools and was performed without involving the tool authors.

We then discuss what we have learned from these two activities (Section 5) before concluding with some comments on how we see this work developing in the future (Section 6).

2 A Brief Introduction to Runtime Verification

The field of RV is broad and the used terminology is not yet unified, although there have been attempts to standardise some concepts [24, 78, 115]. One issue with terminology is that it often fixes some part of the taxonomy which we introduce shortly. For instance, terminology may assume something about the role of a particular component or its relation with another component. For the sake of clarity within this article, we fix the following terms at a relatively abstract level:

- Monitored system. The system consisting of software, hardware, or a combination of the two, that is being monitored. Its behaviour is usually abstracted as a trace.
- Initial system. A version of the monitored system that is not monitored and thus not affected by monitoring.
- Trace. A finite sequence of observations that represents (or in some cases approximates) the behaviour of interest in the monitor system. The process of extracting/recording the trace is usually referred to as *instrumentation*.
- Property. A partition of the set of all traces. This may simply be a separation of traces into two sets or a more refined classification of traces.
- Specification. A concrete description of a property using a well-defined formalism.
- Monitor. A runtime object that is used to check properties.
 The monitor will receive observations from the trace (usually incrementally) and may optionally send information back to the monitored system, or to some other source.
- RV framework. A collection consisting of a specification formalism, monitoring algorithm(s) (for generating and executing monitors), and (optional) instrumentation techniques that allows for runtime verification.
- RV tool. A concrete instance of an RV framework.
- Overhead. Any form of performance penalty sustained by the monitored system and caused by the RV tool.

To make these terms more concrete, without committing to a particular interpretation, we present two illustrative example scenarios that will be used throughout the following section.

Example 1 (File system) Consider the setting of ensuring that the usage of a file system is correct. The monitored system may be the file system itself or it may be an application using the file system. Either system could be instrumented to record a sequence of file operations as discrete events to form a trace. Events would contain information about the name of each executed file operation as well as additional metadata such as the relevant file handler, the user, access permissions and so on. Properties of interest would include ensuring that files are opened before being read, that opened files are eventually closed, and that files are accessed with the correct permissions.

Example 2 (Hybrid engine) Consider the setting of monitoring the behaviour of a hybrid engine in an automobile. The monitored system is the embedded system, which itself con-

sists of a combination of distributed software and hardware components. The *trace* may be a set of continuous *signals* recorded at different locations within the monitored system. The monitor is itself an embedded system and may either be centralised or distributed. *Properties* of interest would include checking that the electric power does not fall below a certain threshold for more than a given period, the average fuel consumption is within a given range, or the shift between engine modes occurs within a certain delay of being triggered.

Later, we will see examples of how properties for each example may be specified and monitored.

3 A Taxonomy of Runtime Verification

This section describes a taxonomy of runtime verification. Figure 1 provides a general overview of the taxonomy which identifies the seven major concepts (and is limited to the first two levels for readability reasons). This taxonomy provides a hierarchical organisation of the major concepts used in the field.

Development process. This taxonomy was developed in an iterative process alongside the classification presented in Section 4. The seven main conceptual areas were identified as an initial starting point and extended with established dichotomies (e.g., offline vs online monitoring). Sub-concepts were then added and refined based on the focused classification process and a wider survey of tools (involving over 50 tools, not described in this article). We have attempted to ensure that the taxonomy remains as general and flexible as possible.

Relations between nodes. We do not capture concepts such as mutual exclusion or interdependence between nodes graphically but aim to describe these in the text. In most cases the final level of the taxonomy captures some concrete instances of a particular (sub-)concept and it is at this level where such relations are most important.

The remainder of this section focuses on each of the seven major concepts and expands the description along the corresponding branches.

3.1 Specification

The specification part of the taxonomy is depicted in Figure 2. A specification describes the intended system behaviour (property), that is *what one wants to check* when monitoring the system. It is one of the main inputs to an RV framework and it is formulated before running the system.

A specification exists within the context of a general system model i.e., the abstraction of the monitored system. The main purpose of such a model is to define the information that can be obtained by observing the monitored system (see Section 3.5), but it may also define other contextual information.

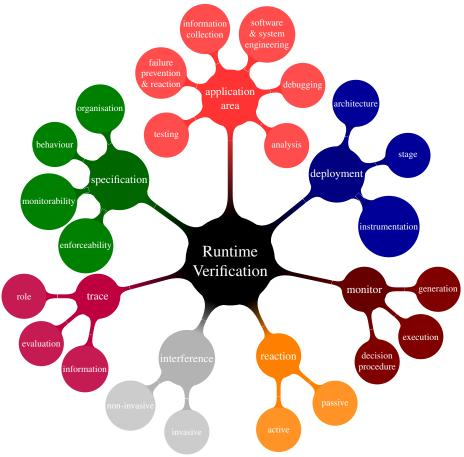


Fig. 1: Mind map overviewing the taxonomy of Runtime Verification

A specification itself can be **organised** in a centralised or decentralised fashion, in relation to the system being monitored. **Centralised** specifications are more common; they are monolithic descriptions of the intended system behaviour and abstract away from the system architecture. **Decentralised** specifications are organised in interdependent modules; their organisation can follow the monitored system's architecture or some other logical structure [72,74,85,114,130,131,146].

Moreover, a specification can be either **implicit** or **explicit**, depending on the desired **behaviour** to be monitored.

Implicit specifications. An **implicit** specification is used in an RV framework when there is a general understanding of the particular desired behaviour. RV tools do not require their users to explicitly formulate and enter implicit specifications. Implicit specifications generally aim at avoiding runtime errors/violations (that typically would not be caught by a compiler or before the system deployment). Such runtime errors can be critical. Three categories of implicit specifications can be distinguished. First is (memory) safety [153, 156], whose purpose is to ensure proper accesses to the system memory by avoiding accesses to undefined memory. Safety precludes memory errors [162] such as use after free, buffer over-reads and overflows, null pointer dereferences, as well as divisions

(or moduli) by zero, arithmetic overflows, incorrect downcasts and coercions, uncaught exceptions, etc. Second is correct concurrent behaviour which aims at guaranteeing absence of deadlocks, the atomicity of operations, the absence of data races, missed signals and order violations [116]. Third is system security which revolves around specifying flavors of integrity, confidentiality, and availability. The final layers of implicit specification sub-concepts shown in Figure 2 are non-exhaustive lists of prominent examples.

Explicit specifications. An **explicit** specification is one provided by the user of an RV framework and formally expresses a monitored system's property. It can complement the properties checked by the compiler of a language (e.g., errors that would not be caught by type checking). An explicit specification denotes a function from traces to some **output** domain (discussed below), which encodes the classification of traces as defined by the specified property. An explicit specification is written in the RV framework's specification formalism, which belongs to some **paradigm**. For instance, specifications may describe the above-mentioned function **operationally** (e.g., as a finite-state automaton) or **declaratively** (e.g., as a temporal logic formula). The specification formalism can

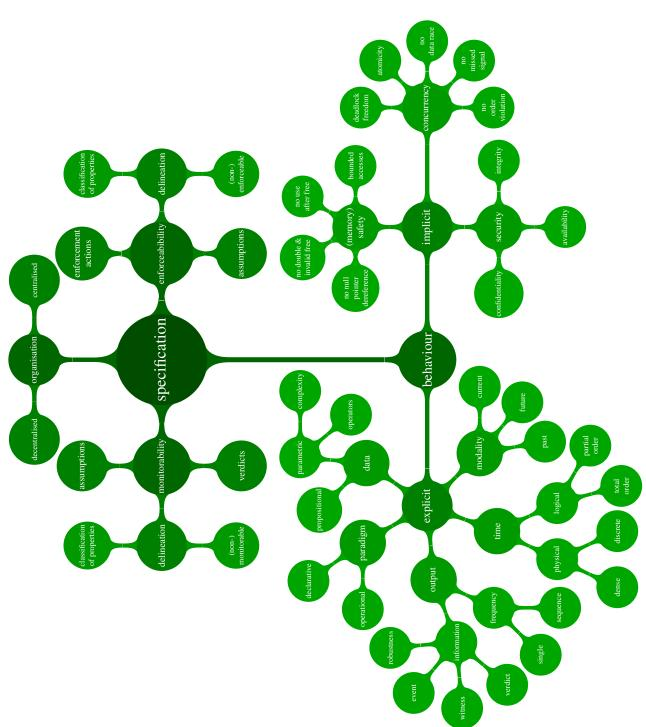


Fig. 2: Mind map for the specification part of the taxonomy

offer different features used to model the expected behaviour according to the dimensions discussed below.

The specification formalism may support different **modal**ities. Some formalisms restrict assertions to the **current** observation whereas others support assertions over the **past** or **future** observations. In some cases, these different modalities are crucial for the formalism's expressiveness; in other cases they only improve usability (e.g., by improving conciseness).

Example 3 (Specification paradigm and modality) For the file system from Example 1, we consider the simple property: a file must be opened before being read and must be closed before the end of the program. The property may be formally expressed as below by a finite state automaton (left) or in linear temporal logic (right), assuming that the system model is a trace consisting of individual file operations.

An automaton is *operational*, it describes the operations that should be taken to process the input to compute the output. The states capture information about the *past* and the transitions capture requirements about *future* actions/requirements. As such, automata can be considered as capturing a *past implies future* modality scheme. Automata that process the input in the reverse order capture the dual *future implies past* modality.

The temporal logic formula uses a past-time operator S to state that if read is observed then in the past the file should have been opened and not closed in the meantime. The formula also uses the future-time operator \diamondsuit to capture the requirement that the file is eventually closed. As the specification simply declares what should happen (and not how to check this) the approach is *declarative*.

A key dimension is how specifications or a specification formalism handle data in observations. The simple case is when observations are propositional, i.e., they are assumed to be atomic and unstructured (e.g., simple names). Otherwise, we say that the approach is **parametric**: observations are associated with a list of (possibly named) runtime values, called *parameters*. The structure of these parameters may have different complexity, e.g., they may be simple primitive values or values with a complex hierarchical structure, like XML documents or runtime objects. The specification formalism must support ways of predicating on the structure of complex parameters. The **operators** over parameters supported by the specification language may also vary. For example, whether it is possible to compare parameters in different ways (e.g., more than equality) or whether quantification (e.g., first-order, freeze quantification, or pseudo-quantification via templates) over parameters is supported [95, 97, 101].

Example 4 (Parametric specification) In Example 3, we saw a property over propositions indicating whether a file was opened, read, or closed. However, we may wish to identify different files and use parametric observations such as open(readme.txt), which contains a runtime value denoting the opened file name. The specification formalism may then introduce new operators such as quantification or counting over the parameters. One could then specify that when opening a file f the file can be read at most m times (reset when the file is opened again), where the bound m is given when the file is opened as shown below.

$$\forall f. \Box (\mathsf{open}(f, m) \to (\#[\mathsf{read}(f)] \bullet \exists m'. \mathsf{open}(f, m')] \leq m))$$

The expression $\#[A \mid B]$ counts the number of occurrences of A over the (shortest) part of the previous trace making B true.

Example 5 (Operators over parameters) In Example 2 (Hybrid engine), we may have access to a real-valued signal ep that provides values of the current electric power. In our taxonomy, a real-valued signal can be seen as a special case of a parametric observation with a single real-valued parameter. In the trace part of the taxonomy (Section 3.5), we capture the distinction between signals represented as a (discrete) sequence of observations and as a (continuous) closed-form expressions.

In stream-based specification formalisms it is common to use functions on signals to transform them into Boolean signals, which indicate whether a property is satisfied by the system over time. Such functions are examples of the operators over parameters. For instance, we might specify that *electric power stays above a threshold E* simply as

$$\Box(ep > E)$$

Alternatively, we may have a reference signal ep_{ref} that we want ep to track with some allowed deviation (Δ), for example:

$$diff = abs(ep - ep_{ref})$$

 $error = diff > \Delta$

Note that the two specifications above differ in the way they formalise the respective properties. The former captures desirable behaviour, while the latter captures undesirable behaviour. Operators >, -, and abs are applied point-wise to the values of signals ep, ep_{ref}, and diff, as well as to the constant values E and Δ . The relation of such real-valued signals to the system and each other is discussed later (Section 3.5).

A specification can also express constraints over time. Such constraints refer either to **logical time** or **physical time**.

In the case of logical time, the specification describes the desired relative ordering between observations. Such an order can be **total** (e.g., when monitoring a monolithic single-threaded program) or **partial** (e.g., when monitoring a multi-threaded program or a distributed system).

In the case of physical time, the specification describes the desired physical time that must elapse between the observations of a running the system. The observations are then associated with physical time (called *timestamps*), the domain of which can be **discrete** or **dense**.

To exploit the properties of physical time (e.g., monotonicity) to improve performance, RV tools typically implement special provisions to monitor constraints over physical time. However, there is a special case where some tools treat physical time as any other parameter associated with observations. Such approaches typically do not offer specification formalisms with native support for expressing physical time constraints, but rather rely on the operators over parameters.

Example 6 (Logical and physical time) For Example 1 (File system), let us consider the property that a file should only be read if it was opened in the last five minutes. We might specify this in a past-time metric temporal logic where temporal operators are extended with time intervals. For example

$$\Box$$
 (read \rightarrow (\neg close $\mathcal{S}_{[0,5]}$ open))

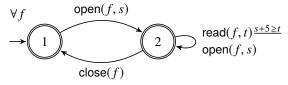
should be read as it is always the case that if a read occurs then at some point in the past 5 time units a open occurred with no close occurring in-between. Note that the specification assumes that the granularity of the physical time is in minutes.

In contrast to the specifications in Example 3, which express constraints over logical time, the specification in this example expresses a constraint over physical time.

Example 7 (Time as data) The property from Example 6 can also be expressed using the *time as data* paradigm where events are extended with timestamps. For example

$$\forall f, s, t. \, \Box \left(\begin{matrix} \mathsf{read}(f, t) \to \\ (\neg \mathsf{close}(f) \, \mathcal{S} \, (\mathsf{open}(f, s) \wedge s + 5 \geq t)) \end{matrix} \right)$$

introduces two timestamps (t and s) as well as quantifying over the file being operated on (f). The time-as-data paradigm is more common in some operational languages, such as the following quantified automaton, where time is more difficult to incorporate into standard operators.



This automaton states that, for each file, the system can be in one of two safe states: either the file is closed and cannot be read; or it is open and each read must occur within 5 minutes of the previous open event.

Example 8 (Dense time) Extending Example 5, we may want to allow ep to track ep_{ref} with some delay, i.e., the signal may deviate from the reference for a brief period of time.

Consider specifying that electric power does not fall below the threshold E for more than a given time period ϵ .

$$\begin{aligned} & \text{fall} = \text{ep}(t) < E \\ & \text{recover} = \text{ep}(t + \epsilon) \geq E \\ & \text{error} = \text{fall} \land \neg \text{recover} \end{aligned}$$

Here, signals are indexed using physical time. Signals in Example 5 are indexed implicitly with the same time.

Operational languages for specifications over dense time also include timed automata and their extensions to handle data. Such automata are extended with a (finite) set of realvalued clocks that can be checked and reset along transitions.

The last dimension of an explicit specification concept is the **output** assigned to the traces. Specifically, it is the codomain of the function fixed by the explicit specification.

In the standard case, the specification associates verdicts to a trace. The verdicts indicate specification satisfaction or violation and may range over a domain extending the Boolean domain. A more refined output includes a witness in addition to the verdict, e.g., a set of bindings of values to free variables in the specification that lead to violations. Another form of refinement is to output events, which may be created or come from the execution. When events are created, these are aggregation or fusion of existing (information) events, while when events come from the execution these are typically important events witnessing violation or satisfaction of the specification. Robustness information extends classical verdicts by providing a quantitative assessment of the (degree of) specification satisfaction or violation. Finally, the output frequency can be a single piece of information or a sequence of information. For instance, the standard semantics of temporal logic defines formula satisfaction at any point in an infinite word. Hence, such specifications may denote functions from words to sequences of verdicts. Note that for specifications in general the output may be a sequence of some arbitrary information (e.g., witnesses). These are computed based on the specification and the data from the observations.

Example 9 (Verdicts) Given the property and its specification in Example 6, we might observe a timed trace

 $open_0$ $read_3$ $read_6$ $close_7$ $read_8$ $close_9$ $open_{12}$ $read_{14}$

that violates the property. Note that besides having a file operation name, each observation also has a timestamp.

The output may simply be to report that the trace violates the specification. It may additionally identify the 3rd event as the (first) *witness* of the violation. Another approach might be to quantify the violation by measuring the distance between the given trace and an accepting one based on some established distance measure. In this case, two events (the 3rd and 5th) should be altered to get a satisfying trace. Finally, we may want a *sequence* of verdicts each stating if the formula is satisfied at a point in the trace. This effectively amounts to

evaluating the subformula ϕ of a formula $\Box \phi$ at each point in the trace. In this case, the stream would be:

true true false true false true true

which is straightforward to compute if ϕ is a past-time formula. For bounded future formulas the result is potentially delayed, while for arbitrary future formulas the definitive true or false verdicts may not be known without inspecting an infinite trace. To address this, some specifications refine the set of verdicts to {true, false, ?}, where ? indicates an inconclusive result. Further refinements of this set also exist.

Example 10 (Witnesses) Given the property and its specification in Example 7, we expect a trace with time encoded as an additional parameter in some observations.

$$\operatorname{open}(f_1, 0) \operatorname{read}(f_1, 3) \operatorname{read}(f_1, 6) \operatorname{read}(f_2, 8)$$

When monitoring this trace, the output may look as follows:

true true false
$$(f \mapsto f_1, s \mapsto 0, t \mapsto 6)$$
 false $(f \mapsto f_2, t \mapsto 8)$.

In particular it includes bindings of variables f, s, and t from the specification as *witnesses* for each violation in the trace.

Finally, the two last concepts related to specifications in general are their **monitorability** and **enforceability**. At an abstract level, a specification is said to be **monitorable** if it is worth runtime verifying such specification because a verdict can be reached eventually. While a specification is said **enforceable** if such specification can be enforced on the system. Both monitorability and enforceability rely on various assumptions, e.g., on the faithfulness of the observations or on the effectiveness of the **enforcement** actions used to modify the initial system behaviour. We refer to [24] and [76, 80] for overviews of monitorability and enforceability, respectively.

3.2 Monitor

The monitor part of the taxonomy is depicted in Figure 3. A monitor is a main component of a runtime verification framework. The monitor is a component that performs checks on the execution of a system as prescribed by the specification. The checks can be seen as decision problems solved by a decision procedure, which the monitor implements.

A **decision procedure** implemented by a monitor can be either **analytical** or **operational**. Analytical decision procedures query and scan information about the observations (e.g., from a database) to determine whether some condition holds in the current execution. Operational decision procedures are those based on automata or formula rewriting. In an **automata-based** decision procedure, the monitor relies on some automata-like formalism (either classical finite-state automata or richer variants) to perform the required checks. The **rewrite-based** decision procedure is based on a set of (possibly predefined) rewrite rules triggered by a new event.

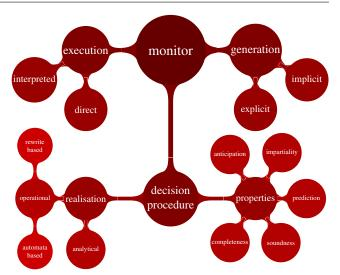


Fig. 3: Mind map for the monitor part of the taxonomy

Example 11 (Decision Procedures) To contrast the different forms of decision procedures, we consider different monitoring algorithms for a form of first-order LTL and a new property in the setting of Example 1: every file that is written to is eventually saved and then closed. We might specify this as

$$\psi \stackrel{\mathrm{def}}{=} \forall f. \, \Box \, (\mathsf{write}(f) \to \Diamond(\mathsf{save}(f) \land \Diamond \, \mathsf{close}(f)))$$

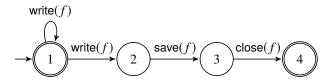
There are then three approaches to monitoring that we exemplify on the following simple trace

$$write(A) save(A) write(B) close(A) close(B)$$

which does not satisfy the property as file B is not saved.

An **analytical** approach might store the trace as a *temporal database*, e.g., a sequence of tables where each table gives the interpretation of an event at a current time point. We can then identify which files violate the property by interpreting the logical operations using operations from relational algebra. In this case, we would incrementally perform a *union* with the write table and *antijoins* with the (union of the) save and close tables. Here the result would be table consisting of a single line for the *B* file. While approaches that work with finite tables are limited to a safety-fragment in which queries guarantee finite output, there also exist generalisations that operate on finite representations of infinite relations [31,99].

An **automata-based operational** approach might generate the following non-deterministic automaton where variables are bound on their first match.



Evaluating the trace on this would identify a final set of configurations $\{\langle 4, [f \mapsto A] \rangle, \langle 2, [f \mapsto B] \rangle\}$. The existence

of a non-accepting state in this configuration would indicate that the trace does not satisfy the property.

A **rewrite-based operational** approach might directly rewrite the formula using the trace as follows

```
\psi \overset{\mathsf{write}(A)}{\Longrightarrow} \psi \land \Diamond(\mathsf{save}(A) \land \Diamond \mathsf{close}(A))
\overset{\mathsf{save}(A)}{\Longrightarrow} \psi \land \Diamond \mathsf{close}(A)
\overset{\mathsf{write}(B)}{\Longrightarrow} \psi \land \Diamond \mathsf{close}(A) \land \Diamond(\mathsf{save}(B) \land \Diamond \mathsf{close}(B))
\overset{\mathsf{close}(B)}{\Longrightarrow} \psi \land \Diamond(\mathsf{save}(B) \land \Diamond \mathsf{close}(B))
\overset{\mathsf{close}(B)}{\Longrightarrow} \psi \land \Diamond(\mathsf{save}(B) \land \Diamond \mathsf{close}(B))
```

As the final formula is not satisfied by the empty trace, the trace does not satisfy the property.

When designing monitors, it is desirable that its decision procedure guarantees several properties. Intuitively, a **sound** monitor never provides incorrect output, while a **complete** monitor always provides an output. The properties reflect how much confidence one can have in the output of monitor and how much confidence one can have that a monitor will produce an output, respectively.

Soundness and completeness cannot be guaranteed in situations where, for instance, some form of sampling is used and thus not all observations are received by the monitor. Similarly, when the order of observations as received by the monitor does not match the execution order. In such cases, the monitor can perform two kinds of **prediction**. Firstly, a monitor may use a model of the monitored system to predict the possible future system executions, evaluate all of them, and output a prediction. Secondly, a monitor may predict potential errors in alternative concurrent executions (which are not actually observed by the monitor).

A monitor is **impartial** when the produced outputs are not contradictory over time. Finally, a monitor can **anticipate** the output. This resembles prediction but the knowledge used by the monitor in this case comes only from the monitored specification. Impartiality and anticipation are properties of the semantics of the specification language itself, which may or may not be realised by the given decision procedure. For example, a language may allow anticipation but a given decision procedure may not realise this property.

Example 12 (Impartial and anticipatory verdicts) To demonstrate the different properties of a decision procedure consider the property given in Example 3 that a file must be opened before being read and must be closed before the end of the program. A decision procedure that returns a false verdict when a file has been opened but not closed (e.g., from state 2 in the automaton given in Example 3) would not be impartial as the verdict could become true on observing a file close event. A decision procedure that returns a false verdict when a file is read without being opened correctly anticipates that no future events can change the outcome.

The monitor may be **generated explicitly** from the specification (e.g., an automaton synthesised from an LTL formula) or may exist **implicitly** (e.g., a rewrite system defined in an internal domain-specific language). Finally, a monitor must be **executed**. This might proceed **directly** if the monitor is given as code, e.g., when the monitor is either already implemented as some extension of a programming language (i.e., an internal domain-specific language), or the synthesis step from generation directly produced executable code. Otherwise, the monitor is said to be **interpreted**. The key difference between the two approaches is whether each monitor is implemented by a separate piece of code (direct) or there is a generic monitoring code that is parametrised by some monitor information (interpreted). Fig. 4 illustrates the different approaches to generation and execution.

Example 13 (Generation and execution) To illustrate the different notions of generation and execution, let us return to the approaches discussed in Example 11. In the automatabased operational approach we had to generate the automaton from the logical specification but in the other approaches the monitor (e.g., the structure required to evaluate the trace) was implicit. In all cases, we could view monitoring as interpreting the monitor over the data. But the automaton-based approach could have been further compiled down into code that directly computed the next configurations without the need for interpretation.

To make the different approaches illustrated in Fig. 4 concrete we provide examples of tools (from the classification, see Section 4) that fit into each category. DejaVu [98] explicitly generates Scala monitors from FO-PLTL formulas and then directly executes these monitors (as programs) on traces. Eagle [16] explicitly generates monitors (from fixed-point temporal logic formulas) as in-memory objects that are then interpreted by the (rewriting-based) monitoring algorithm. Monitors in BeepBeep [92] are implicitly constructed from a library and then executed directly. Monitors in MonPoly [31] are implicitly defined as formulas that are then interpreted as queries.

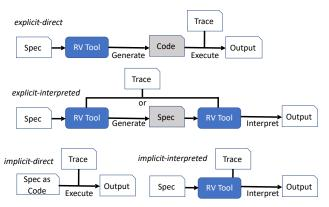


Fig. 4: The different generation and execution approaches.

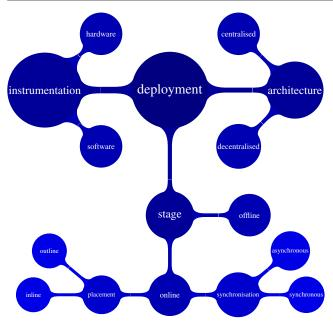


Fig. 5: Mind map for the deployment part of the taxonomy

3.3 Deployment

The deployment part of the taxonomy is depicted in Figure 5. By deployment, we refer to how the monitor is effectively implemented, organised, how it retrieves the observations from the system, and when it does so.

The notion of **stage** describes *when* the monitor operates, with respect to the execution of the system. Runtime verification is said to apply **offline** when the monitor runs after the system finished executing and thus has access to the complete system execution (e.g., a log file). It is said to apply **online** when the monitor runs while the system executes and thus observes the current execution and a part of its history. In the online case, the communication and connection between the monitor and the system can be **synchronous** or **asynchronous**, respectively depending on whether the monitored system stops executing while the monitor analyses the retrieved observation. It is possible for a monitor to be *partially* synchronous if it synchronises on some but not all observations.

The notion of **placement** describes where the monitor operates in reference to the monitored system. Therefore, this concept only applies when the stage is online. Traditionally, the monitor is said to be **inline** (resp. **outline**) when it executes in the same (resp. in a different) address space as/than the monitored system.

Pragmatically, the difference between inline and outline is a matter of **instrumentation**. An inline tool implicitly includes some form of instrumentation, used to extract observations and inline the monitor in the monitored system.

In contrast, outline tools typically provide an interface for receiving observations. Such an interface may be exposed the monitor in the same programming language as used by the monitored system, which would then just call it directly. Otherwise, the interface would be invoked via some communication middleware (e.g., OS pipes or RPCs). There is a grey area between the two in the instance of tools that provide an outline interface but may also automatically generate instrumentation code.

Instrumentation may be at the **hardware** or **software** level with further subdivisions of these concepts covered in Section 4.

Example 14 (Instrumentation) To highlight two different approaches to instrumentation, let us consider the instrumentation required for our two running examples. In the file system setting (Example 1), our instrumentation will be at the software level. If we are monitoring a Java program to ensure it uses files properly we might *inline* our monitors via tools such as AspectJ [113] (instrumentation at the source level) or BISM [154] (instrumentation at the bytecode level) meaning that the monitored program and monitors run within the same Java Virtual Machine. In the hybrid engine setting (Example 2), instrumentation is likely to be at the hardware level with specific circuitry employed to relay signals to a the monitor, which will necessarily be *outline*.

Lastly, the architecture of the monitor may be **centralised** (e.g., deployed as one monolithic component) or **decentralised** (e.g., deployed as multiple synchronously or asynchronously communicating components).

Example 15 (Deployment) We provide examples of tools (from the classification, see Section 4) that fit into various categories with respect to deployment. The detectER [50] tool runs asynchronously alongside a monitored Erlang program (e.g., online) placing monitors outline with instrumentation occurring via Virtual Machine tracing. Conversely, Java-MOP [119] uses AspectJ to weave generated monitors into Java programs (placing them inline) to be executed online synchronously. Finally, tools such as Hydra [135] and DecentMon [36] operate offline on collected traces.

3.4 Reaction

The reaction part of the taxonomy is depicted in Figure 6. By reaction, we refer to the activity that the monitor performs after checking the specification. It may actively affect the execution of the monitored system, or passively report information.

Reaction is said to be **passive** when the monitor does not influence¹ the execution of the monitored system. A passive monitor is typically an observer, only collecting information. This means that there are assumptions and/or guarantees that the analysis performed by monitor did not alter the execution and thus the reported information is accurate (e.g., to ensure

¹ We note that the total absence of influence is impossible because of the need for instrumentation; see Section 3.6.

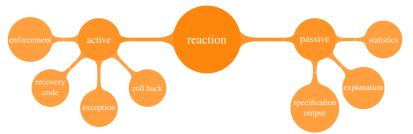


Fig. 6: Mind map for the reaction part of the taxonomy

the soundness of verdicts by the absence of false positive and negatives). Examples of guarantees include a form of behavioural equivalence (e.g., simulation or bisimulation, or their weak variants) between the initial system and the monitored system.

Passive monitors typically produce the **specification output** (i.e., the elements of the codomain of the function denoted by the explicit specification). Alternatively, they may provide an **explanation** of a specification output (e.g., a part of the trace containing observations that lead to the specific output) or **statistics** (e.g., the number of violated/satisfied specifications, or the number of times the inconclusive verdict? was output before a conclusive verdict is reached) about a specification output.

Reaction is said to be **active** when the monitor affects the execution of the monitored system. Active reaction also encompasses the cases where the monitor modifies the output of the monitored system (e.g., by modifying the computed results, reducing or augmenting the output information).

Active reaction is only possible when the stage of monitoring is online (see Section 3.3), i.e., the monitor executes along with the monitored system. An active monitor would typically affect the execution of the system when a violation is detected. Various active reactions are possible. A so-called **enforcement** monitor can try to prevent property violations from occurring by forcing the system to adhere to the specification. When a violation occurs, a monitor can execute **recovery code** to mitigate the effect of the fault and let the program either terminate or pursue the execution from a safer state. A monitor can also raise **exceptions** that were already present in the initial system. Finally, the monitor can launch mechanisms that **roll back** the system to its latest correct state.

3.5 Trace

10

The trace part of the taxonomy is depicted in Figure 7. The notion of trace appears in two places in an RV framework and this distinction is captured by the **role** concept.

An **observed** trace is the sequence of observations extracted from the monitored system and examined by the monitor. Conversely the trace **model** is the mathematical object forming part of the semantics of the specification formalism. It corresponds to the system model concept in the

specification part of the taxonomy (see Section 3.1). Clearly, RV frameworks must connect the two trace concepts, but it is important to state the properties that each concept has separately. For example, trace models may be **infinite** (as in standard LTL) whilst observed traces are necessarily **finite** – in such case the monitoring approach must evaluate a finite trace with respect to a property over infinite traces. A trace model must define the notions of **time** and **data**, present in the specification (see Section 3.1).

The extraction of the observed trace depends on the particular observation **sampling** technique and the **precision** at which the observations are made.

Sampling is said to be **event triggered** if the monitor receives an observation whenever some event of interest happens in the monitored system. Common events of interest are function calls/returns, relevant state changes, reception of input, or emission of output.

Sampling is said to be **time triggered** when there exists a fairly regular period at which observations are collected in the monitored system and sent to the monitor. The term sampling here reflects the fact that any trace will only collect a relevant subset of actual behaviours. If the monitoring tool assumes that the trace contains *all* relevant events then it is **precise**. Otherwise, it is **imprecise** and the tool must take the imprecision into account. Reasons for imprecision may be due to imperfect trace collection methods, or overhead reduction.

Both the observed trace and the trace model are abstractions of the monitored system's execution and can only contain some of the runtime information. For instance, the trace can contain information on the internal **state** of the program or notifications that some **events** occurred in the program (or both). Not exclusive of the previous option, the monitor can also process the **input and output** information from a transformational program². Finally, the trace can contain time-continuous information in the form of a **signal**, which may be captured as a **closed-form expression** or by discrete sequence of **samples**.

The runtime information received by the monitor represents an **evaluation** of the monitored system's state. This

² A transformational program is a program that takes some input, processes it, delivers some output, and terminates (e.g., a compiler); as opposed to an interactive or a reactive program.

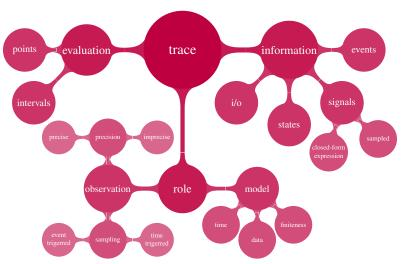


Fig. 7: Mind map for the trace part of the taxonomy

information can correspond to an identified **point** in time (or at a program location) or a time **interval**.

3.6 Interference

The **interference** part of the taxonomy (see Figure 1) characterises RV frameworks as **invasive** or **non-invasive**.

In general, a non-invasive RV framework is impossible due to the observer effect. However, in reality the level of monitor interference can be seen as a spectrum. The interference can amount to the induced overhead (time or memory wise) or by a modification of the RAM layout or CPU scheduling. There are two sources of interference of an RV framework with a monitored system. First, how much an RV framework interferes with the initial system depends on the effect of the instrumentation applied to the system, which itself depends on the specification as instrumentation is purposed mainly to collect a trace. Thus, the quantity of information in the trace and the frequency at which this information is collected (depending on the sampling) affects the degree of instrumentation. Moreover, interference also depends on the monitor deployment. Offline monitoring is considered to be less intrusive because the observation made on the system consists only in collecting observations into a trace; but it still requires a minimal form of instrumentation. Online monitoring is considered to be more intrusive to a degree depending on the coupling between the monitored system and the monitor. Second, interference with the monitored system also occurs when actively steering the system.

3.7 Application Areas

We have included **application areas** as a top-level concept of the taxonomy (see Figure 1), since it can have a large

impact on other aspects of the RV tools. There are numerous application areas of runtime verification.

We have identified the following (non-exhaustive) categories. First, runtime verification can be used for the purpose of **collecting information** about a running system. This includes visualising its execution (e.g., with traces, graphs, or diagrams), evaluating its runtime performance using metrics (like execution time, memory consumption, communication, etc.), and collecting relevant statistics.

Second, runtime verification can be used to perform an **analysis** of a running system, usually to complement or in conjunction with static analysis. Such runtime analysis can focus on verifying the system (e.g., with respect to requirements, properties, or goals) to provide **security**, **privacy**, **safety**, and **progress/liveness** assurances.

Third, runtime verification can be used to augment software engineering techniques with a rigorous analysis of runtime information (e.g., by augmenting code coverage [3]).

Fourth, runtime verification can be used to complement other runtime techniques for finding defects and locating faults in systems such as **testing** (e.g., by augmenting unit testing [61]) and **debugging** (e.g., by augmenting interactive debugging [106]).

Finally, leveraging the previous techniques, runtime verification can be used to address the general problem of runtime **failure prevention and reaction**, by offering ways to detect faults, contain them, recover from them, and repair the running system.

4 Classification of Runtime Verification Tools

In this section we classify a number of RV tools with respect to the previously introduced taxonomy. The classification presented here is a revised and substantially extended version of the classification presented in our previous work [79]. To our knowledge, this is the most comprehensive classification of the existing RV tools.

Tool selection. In our initial classification we considered a set of well documented and recently developed tools, which are still actively developed and maintained. We therefore focused on the tools that participated in the runtime verification competitions [23,81,139] taking place between 2014 and 2016 and the tools described in papers accepted at the RV-CuBES workshop [140], which took place in 2017. This led to an initial selection of 20 tools (14 chosen from the competition and 6 from the workshop) whose classification [79] was based on our analysis of the tools' relevant papers and documentation.

In order to validate our classification of the tools and further extend our tool selection, we have performed a field study, which aimed to collect the relevant information from the RV tools' authors directly. To that end, we have designed a questionnaire and disseminated it within the RV community.

Questionnaire. Our questionnaire³ consists of seven sections each corresponding to a major concept in the taxonomy. Each section contains questions that address its sub-concepts. Since the version of the taxonomy at the moment of the questionnaire's inception may not be general (or specific) enough to classify all the tools, we allow the tool authors to provide a *custom* answer to each question in addition to the *fixed* answers (corresponding to the leaves in the taxonomy). The answers are not exclusive, i.e., the authors can select any subset of answers including the custom answer. Additionally, each question can be answered with *not applicable* if the tool does not fit that part of the taxonomy.

We consider the fixed answers *fitting*, while *custom* and *not applicable* answers as *non-fitting* answers. A tool's *fitness* is the fraction of its questionnaire answers that are fitting. In total, the questionnaire has 28 questions, where 26 are multi-choice-multi-answer and 2 free-form questions.

In addition to these questions, for each tool we have collected its name, references, link to its source code, as well as the email address of a contact person. Finally, in order to facilitate further improvements, we allowed the authors to provide their feedback on the taxonomy as part of a the last free-form question. We intend to keep the questionnaire open in order to be able to further revise our classification, add new tools, and receive feedback on the taxonomy.

Although the questionnaire is open to anyone, we have initially sent invitations to a targeted group of participants. The criteria for selecting the initial participants is the following:

- Any contact person for an RV tool (as specified on the tool's website)
- Any corresponding author of a paper featuring an RV tool
- Any author of a paper featuring an RV tool, with corresponding authors not specified

 Any program committee member of the RV conference in the last 3 years

The list of RV tools⁴ used as a basis for deriving the list of participants has been initially created during the Dagstuhl seminar 17462 [95] and further populated by recursively considering all the tools referenced in the related work sections of tools' relevant papers.

Classification procedure. During the classification, we have followed an iterative procedure that alternated between the questionnaire's result analysis and the taxonomy refinement.

We have started from the existing classification [79] and unified it with the results of the questionnaire, ensuring that we can distinguish the data that came from the tool authors directly. Then, we have checked if each tool belongs to the general RV setting (as considered in this article) and we have eliminated those tools that do not. We have then analysed all the non-fitting answers. Given such an answer, for some tool and some part of the taxonomy, we read the provided tool references in order to understand how the tool fits that specific part of the taxonomy. If there is a fitting answer that the authors (potentially) misunderstood, we use it instead. Otherwise, we refine the taxonomy and check if any of the other tools need to be reclassified with respect to that part of the taxonomy.

Participating tools. The final list of names of 60 participating tools is shown in the leftmost column of Table 1 along with (where applicable) hyperlinks pointing to the tools' website or the source code. Other columns show tools' references, specification formalisms, and the description of the fragment of the specification formalism directly supported by each tool. The presented tools' references are sourced from the questionnaire participants and from additional information about the tools that can be found in the competition reports [23, 81, 139] or the RV-CuBES workshop proceedings [140].

Whenever possible, we denote a specification formalism with its usual acronym, as used in the corresponding tool's references. The tools that only use implicit specifications have the *not applicable* (na) symbol in this column.

The rightmost column briefly summarises the supported fragment of each specification formalism, as reported in the tool references or author's answers. Note that this concept is related to the monitorability/enforceability part of the taxonomy and applies only to the specification formalisms that have formal semantics. Typically, through the concept of supported fragments, a tool aims to characterise specifications for which its decision procedures guarantee some properties, or they are particularly efficient. Regarding this, some tools implement special provisions, like syntactic restrictions that characterise the supported fragment. Other tools analyse the input specification, possibly rewriting it into a supported form, and provide feedback to the user. Finally, some tools completely delegate

³ Available at https://forms.gle/mUiTZK3egSPr3Wsd9

⁴ Available at https://goo.gl/Mmuhdd#gid=795731900

Tool	References	Specification formalism	Supported fragment
Adapter	[47,48]	μHML	Safety fragment of µHML
Aerial	[26, 27, 32, 33]	MTL, MDL	full
AgMon/EgMon	[108, 109]	MTL	bounded future modalities
ARTiMon	[132, 133]	ARTiMon language	bounded future modalities
AVA, BCT, and Radar	[13, 118, 124–126]		full
BeepBeep 3	[91,92]	LTL-FO+, LoLA 1.0, QEA	full
Block-based atomicity checker	[165]	na	na
(BBAC)			
Breach	[66,67]	parametric STL	Online monitoring supports a limited parametric STL
Commit-node atomicity checker (CNAC)	[164]	na	na
Contract Larva	[75]	DEA	full
CPSDebug	[25]	STL	full
CRL	[44-46, 127]	Chronicle language	full
DANA	[70]	Layered reference model	full
DecentMon	[36,55]	LTL	full
DejaVu	[96, 98–100]	QTL	Closed formulas and finitely quantified variables in rigid predicates
detectEr	[10, 11, 50, 84]	μ HML	Safety and co-safety fragments of μ HML
E-ACSL	[63, 152]	E-ACSL	Summarised in the <i>implementation status</i> section of the tool's website
Eagle	[15, 16, 86]	Eagle	full
GREP	[142]	Timed automata	Timed languages described without using the clock difference
HYDRA	[134, 135]	MTL, MDL	bounded future modalities
InterAspect	[151]	Regular expressions	full
JavaMOP	[107, 119]	MOP plugins (LTL, FSM, ERE, CFG,	
		SRS, ptCaReT)	
JPaX	[102–105]	JPaX TDI	full
jUnitRV	[61,62]	TDL	full
Larva	[56–58]	DATES	full
LogFire	[94]	LogFire DSL	full
LogScope	[17, 18, 90]	LogScope	full
MarQ	[14, 136, 138]	QEA	full
Modbat	[8,9]	Scala assertions	na Sefeta for a sea of MEOTI
MonPoly	[28–31]	MFOTL with aggregations	Safety fragment of MFOTL
Montre	[157, 160, 161]	TRE MTL	full
MTLMapReduce (MTL-MR) Mufin	[38,39]		full full
nfer	[60]	Projection Automata nfer	full
OpenJML	[110–112]	JML	Summarised in the <i>features</i> section of the
•	[53]		tool's website
OptySim	[65, 145]	LTL, Assertions	full
Orchids	[88, 89, 123]	Orchids specific	full
ParTraP Proactive Libraries	[42,51] [143,144]	ParTraP Edit Automata with domain-specific ex-	full full
Paolov	[159 150]	tensions	
Reelay RiTHM	[158, 159] [43, 122]	MTL, Regular expressions	Past MTL and Classical REs
RML		LTL ₃ RML	LTL ₃ without the NEXT operator
	[6,7] [93]		deterministic specifications full
RMOR R2U2		RMOR language MTL, MLTL	bounded future modalities
RTC	[121, 141, 149] [120]		na
RuleR	[20]	na RuleR	full
RV-Monitor			full
SOLOIST-ZOT	[117]	MOP (see JavaMOP) SOLOIST	
StateRover	[37,40,41] [71]	UML statechart assertions	propositional fragment na
StateRover	[/1]	Scala-internal DSL	full
StreamLAB	[82]	RTLola	full
Striver	[87]	Striver	full
TemPsy-Check	[68,69]	TemPsy	full
THEMIS	[73,74]	LTL, Automata	full
TimeSquare	[59]	CCSL	full
TiPEX	[128, 129]	Timed automata	full
TraceContract	[126, 129]	TraceContract DSL	full
VALOUR	[12]	Valour Script & Rules	na
······································	[14]	varour script & Ruies	114

Table 1: Details of the classified tools

specification analysis to the user who needs to ensure that the tool is invoked with the appropriate specification. Typically, tools that support custom DSLs fall into this category and therefore we write that they support the full specification formalism. We do not classify the tools according to this criterion, but only report on the specific fragments, if they exist.

The authors of the MINT [163] tool have participated in the questionnaire. However, after reviewing their answers and the provided references, we have decided to exclude the tool from the final version of the classification. MINT is used for specification mining and iterative test-generation, which does not fit the scope of runtime verification, as defined in this article. Another indication that the tool is not suitable for classification is its fitness of 62%, which is significantly lower than the average tool fitness of 82%. Once the authors extend MINT to be applicable for online failure detection, which is stated as future work [163], we would be happy to reclassify the tool appropriately.

A similar concern applies in the case of the nfer tool, which we decided to keep in the classification. In addition to the specification mining, nfer can perform runtime verification tasks. This is confirmed by its fitness, which is 92%.

We have also eliminated the eAOP tool (fitness 69%). Indeed, an aspect-oriented programming framework can be used to perform RV tasks, but the monitors must be explicitly written. In our classification eAOP tool is subsumed by Adapter and detectEr tools, which are implemented using eAOP.

Finally, tools AVA, BCT, and Radar share many common characteristics and are often used together, hence they are also classified together.

Classification results. The classification of all the tools is given in Tables 3 and 4 with the acronyms described in Table 2. We leave a more detailed discussion of the classification for the next section. The classification also exists as a living document⁵ and we welcome comments from the community, which we aim to incorporate both in the taxonomy and in the classification as our work continues.

The classification non-uniformly instantiates levels for different parts of the taxonomy. We omit parts of the taxonomy that are too abstract to be properly instantiated for the participating tools (e.g., system model and monitorability/enforceability), or if only one tool differs from all the others (e.g., THEMIS is the only tool that supports organising specifications in a decentralised manner).

The classification also refines the taxonomy. For instance, software instrumentation is refined based on its implementation (via AspectJ [113], Java reflection, eAOP [49], JTrek [52], native VM tracing, or the Xposed framework [2]). We also instantiate concrete implicit specifications and provide a more detailed description of the tools' decision procedures, whenever the tools' authors or references provide such information.

Besides the taxonomy-related values specified in Table 2, the cells in Tables 3 or 4 may contain values "all", or "none" indicating that the tool supports all, or none of the features defined by that part of the taxonomy. Value "na" states that this part of the taxonomy is not applicable to the tool, while "?" means that there is insufficient information about the tool to establish a definitive classification. The *Fitness* column shows the fitness of the tools based solely on the questionnaire answers. If there are multiple entries for the same tool, we report the tool's average fitness. We discuss how the final classification diverges from the authors' answers in Section 5. Tools whose authors participated in the questionnaire have the \checkmark symbol in the *Author's input* column, while the others have the \times symbol and the fitness measure does not apply to them.

Threats to validity. Whilst we believe that this is the most comprehensive classification of existing RV tools to date, there are three possible threats to its validity.

Firstly, the classified tools are sourced from academic tools developed within the runtime verification scientific community. This rules out commercial tools and tools from other closely-related communities, like databases, stream processing, and software engineering. Although some of these tools could fit the taxonomy quite well, the commercial tools are often badly documented, especially with respect to the concepts in the taxonomy. Furthermore, other communities do not share the same terminology with runtime verification, e.g., it is not usual to use a trace as an abstraction of a system.

Secondly, the classification focused on software monitoring with explicit specifications, which is a prominent research theme in the runtime verification community. Indeed, we have attempted to classify some tools that support only implicit specifications and identify themselves as RV tools (e.g. AdressSanitizer [150] or iflowTYPES.js [148]). Whilst such tools can be categorised in the taxonomy, their classification remains very coarse (with up to 30% fitness) and therefore such tools are not the focus of the classification. In general, this suggests that some areas of the taxonomy may require a refinement in the future, but also that these refinements will be orthogonal to the work presented here.

Lastly, the classification does not cover all known RV tools. Such tools are not classified due to authors' decision not to participate in the questionnaire. Still, within our defined scope, the coverage of tools is extensive.

5 Discussion

This section makes some observations about the taxonomy and the classification. We also discuss our classification process and provide details on particularly difficult classification cases. We believe that this section contributes to the provenance of the current state of the classification and can serve a list of initial discussion points for the further taxonomy refinements.

⁵ Available at https://goo.gl/Mmuhdd

Column	Values
	Specification
implicit	ms = memory safety,
	at = atomicity,
	dmz = division or modulo by zero,
	ao = arithmetic overflows, bc = large bit shifts,
	dc = illegal downcasts, tc = illegal typecasts
data	p = propositional, $s = simple parametric$, $c = complex parametric$
output	$sng(_) = a \ single _, seq(_) = a \ sequence \ of _, v = verdict, w = witness, r = robustness$
logical time	$tot = total \ order, par = partial \ order$
physical time	di = discrete, $de = dense$, none = no time
modality	$f = future \ and \ current, \ p = past \ and \ current, \ c = current$
paradigm	d = declarative, o = operational
	Monitor
generation	e = explicit, i = implicit
execution	i = interpreted, d = direct
properties of the	s = soundness, c = completeness, i = impartiality, a = anticipation
decision procedure	
	Deployment
stage	on = online, off = offline
synchronisation	sync = synchronous, $async = asynchronous$
architecture	c = centralised, $d = decentralised$
placement	out = <i>outline</i> , in = <i>inline</i> ,
instrumentation	$sw = software$, $swAJ = software\ with\ AspectJ$, $swRF = software\ with\ reflection$,
	$swEA = software \ with \ eAOP$, $swJT = software \ with \ JTrek$,
	swVM = software with VM tracing, swEX = software with Xposed framework
	Interference
Interference	in = invasive, ni = non-invasive
	Reaction
active	ex = exception, r = recovery, ro = rollback, en = enforcement
passive	so = specification output, e = explanations, st = statistics
	Trace
information	e = events, $s = states$
sampling	et = event-triggered, tt = time-triggered
evaluation	p = points, $i = intervals$
precision	p = precise, i = imprecise
model	f = finite trace model, i = infinite trace model
	Application area
Application area	pv = property verification, fp = failure prevention & reaction,
	td = testing and debugging, cq = information collection & querying
	General
	all = all features supported, none = no features supported
	na = not applicable, ? = insufficient information

Table 2: Abbreviations used in Tables 3, 4, and 5.

	11	Author's inpu	>	>	×	>	>	>	>	×	>	>	>	×	>	>	>	>	>	>	>	>	>	×	>	×	>	>	>	>	>	>
		Fitness	277%	81%	na	81%	73%	%28	28%	na	929	92%	81%	na	%96	81%	81%	92%	81%	%88	81%	81%	27%	na	92%	na	81%	85%	85%	%88	28%	29%
				∞	_	td 8	7	8 bo	5		9		∞		6	-		6	td 8			∞						-			S	_
	rea	Application a	pv, fp	vq	vq	pv, fp,	td	pv, td, c	vq	pv, td	pv	pv, fp	td	pv, td	all	pv, td, cq	pv, td	vq	pv, fp,	pv, fp, td	pv, fp	bv	pv, td	pv, td	pv, td	pv, td	pv, cq	pv, td, cq	pv, td	pv, td	td	bv
		Isbom							J		J	J		į	all		J	all	i	Ŧ	all		J	f	J	J		J	J	J	na	all
4)		precision	d	d	р	d	d	р	d	ď	þ	р	р	b	d	d	ď	а	na	þ	d	р	р	d	d	р	ď	d	d	d	Д	р
Trace		evaluation	na	d	р		d	р	na		na	р		b	d	d	ď	а	d	þ	d	р	na	d	d	р	ď	d	d	d	Д	р
		gnilqms	et	e	Ħ	et	et	e	et	et	et	et	Ħ	et	all	Ħ	et	e e	et	et	et	e	et	et	et	e	la I	et	et	et	na	e
		noitsmroini	e	o	e	S	o	o	e	all	е	all	all	е	o	s	o	o	s	е	е	စ	e	e	e	e	Te	e	е	e	o	e
ion		passive	none	so	so	so	ပ	so, st	e	so, e	e	na	e	SO	all	so, st	so	so	none	so	os	SO	e	e	so	ċ	so	so, e	so, e	SO	all	so
Reaction		active	r	none	none	ç	na	none	na	none	na	r, ex, ro	na	none	r, ex	na	none	none	r, ex	ex	en	na	none	r	ex	ċ	ex, r	none	na	none	none	none
_		Interference	ij	ni	Ξ.	in	ii	Ē	in	ij.	in	in	ij.	in	ni	ii	all	all	in	in	in	ii	in	i	in	٠.	.5	in	ni	in	Ξ	ii
	uo	instrumentati	swEA	none	none	SW	SW	none	SW	none	SW	SW	SW	none	SW	none	none	swVM	sw	swAJ	none	none	SW	swAJ	Land	SwRF	swAJ	none	SW	swAJ	SW	none
nt		- Mannaanid				ıt	a		В						Ħ	\vdash						\square				\vdash						_
Deployment		ріасетеп	ont	ont	ont	ont	na	ont	na	6	na	in	na	ont	ont	na	all	ont	ui	all	out	na	ij	in	ont	.u	ont	all	na	_	ii	ont
eplo		architecture	၁	C	c	c	၁	၁	၁	c	c	c	၁	c	၁	р	၁	c q	c	၁	ccc	၁	c	С	၁	C	ပ	С	С	c	c	0
Ω	uo	synchronisati	all	sync	sync	sync	na	async	na	sync	na	sync	na	sync	async	na	all	async	sync	all	async	na	sync	sync	async	sync	sync	all	na	sync	sync	sync
		stage	on	all	on	all	JJo	all	JJO	all	JJO	on	JJo	on	all	JJo	all	on	uo	all	all	JJo	on	uo	all	on	on	all	JJo	all	on	all
		execution				р		ъ	na		þ	р		q	р		ъ	ਹ	р		i			р	р	ъ	ъ	р	i		р	
		generation					٠.		na		na		o	i	o		o	o	e	e	e		ь	e	all	o	ပ		e		na	
		properties	s	s, c, i	s, a	s, i	s, c	s, c, i	၁	ć	С	s, c, i	s, c	i	all	s, c	all	all	s, c	s, c, i	all	s, i	s, c	i	s, c, i	ċ	٠.	all	all	s, i, a	na	s, c, i
Monitor	decision procedure	noibsalisər	automata-based	dynamic programming	dynamic programming	time function evaluation	automata-based	stream transducers, automata-based	analytical	analytical	analytical	automata-based	analytical	duplicating automata	automata-based and rewrite-based	rewrite-based	BDD operations	automata-based	code rewriting	rewrite-based	automata-based	rewrite-based	automata-based	trace slicing, per plugin procedure	rewrite-based	SMT-based	automata-based	rewrite-based	automata-based	automata-based	na	first-order queries
		mgiberaq	р	р	ಶ	р	all	Te	na	ਰ	na	0	р	p	0	Ф	р	ರ	all	р	0	ರ	р	all	р	ಶ	0	all	all	0	0	р
		ytilsbom		all	all	all	na	all	na	J	na	all	J	J	all	J	d	J	d	all	J	all	na	all	all	J	J	all	J	J	ပ	all a
		5 physical	none	di	di	all	none	none	na	de	na	de	de	di	all	none	none	none	na	all	qe	di	na	none	none	none	de	all	all	all	none	all
on	explicit	logical fi	tot	tot	tot	tot	tot	tot	par	tot	par	tot	par	tot	all	tot	tot	all	na	tot	tot	tot	na	tot	tot	tot	tot	tot	tot	tot	par	tot
Specification	exi	ındıno	none	seq(v)	seq(v)	seq(v)	sng(w)	(x)bəs	na	seq(v,w,r)	na	sng(v)		seq(v,w)	seq(v)	sng(v)	seq(v)	sng(v)	sng(v)	sng(v)	(v)gus	seq(v)	sng(w)	sng(w)	sng(v)	sng(v)	sng(v)	sng(v, w)	sng(v, w)	sng(v)	$\overline{}$	seq(v, w)
		data	s	۵	۵	s	ပ	O	na	s	na	S	S	р	O	۵	s	ပ	၁	ပ	d	۵	ပ	s	۵	S	ပ	ပ	S	s	ပ	S
		inplicit	none	none	none	none	none	none	at	none	at	none	none	none	none	none	none	none	ms, dmz, ao, dc	none	none	none	none	none	df, nd	none	none	none	none	none	none	none
	ı	Tool	Adapter	Aerial	AgMon/EgMon	ARTiMon	AVA, BCT, and Radar	BeepBeep 3	BBAC	Breach	CNAC	Contract Larva	CPSDebug	CRL	DANA	DecentMon	DejaVu	detectEr	,	Eagle	GREP	HYDRA	InterAspect	JavaMOP	JPaX	jUnitRV	Larva	LogFire	LogScope	MarQ	Modbat	MonPoly

Table 3: Classification of participating tools (part 1).

	11	Author's inpu	>	>	×	>	×	×	>	>	>	>	:	×	>	>	×	×	>	×	>	>	×	>	>	>	>	X	>	>	×
		Fitness	%88	85%	na	92%	na	na	%88	17%	%88	%88		na	77%	%88	na	na	%88	na	85%	%88	na	%69	88%	77%	%96	na	73%	92%	na
	res	s noitsoilqqA	bo	by vd	pv, td	pv, td, cq	pv, fp, td	pv, td	pv, fp	pv, td	dj	pv, td	-	pv, td	pv, td	pv, fp, td	pv, td	ф	all 8	pv, fp, td	nd .	pv, td, cq	pv, td	pv, td, cq (pv, td, cq 8	pv, cd	pv, td, cq	pv, td		all	pv, td, cq
		Isbom	f	J	J.	J	<i>د</i> ٠	i	J	J		J		-	all	J		na	J	f		J	ċ	J	all	Į.	J	all	J	J	f
1)		precision	d	d	р	ď	na	d	р	d	р	d		Ь	d	d	р	р	d	d	d	d	р	na	d	d	d	d	р	р	р
Trace		evaluation	· -	d	d		d	d	ď	d	р	all		р	d	d	р	b	d	b	р	a	d	na	p	d	d	all	р	b	р
		guilqms	et	et	et	e	e	et	et	et	et	et	=	a B	et	et	et	et	et	et	et	all	et	all	et	et	Ħ	all	ಕ	et	all
_		noitsmroini	S	e	ပ	all	all	all	ပ	e	o	all		S	e	e	o	٠.	e	е	o	o	e	o	e	o	s	e	ပ	e	o
Reaction		passive	so, e	so	S	So	all	so	S	e, st	none	so	4	S	os	os	So	٠	SO	е	SO	S	os	so, st	so	So	so, st	os	so	all	all
Read		асцуе	none	na	none	none	č	none	ĕ	na	en	none		none	none	ex	none	r	ex	r	na	none	none	none	none	na	ex	none	en	r, ex	none
_		Interference	Ē	Ξ.	<i>د</i> .	Ξ.	.≘	Ξ.	Ξ.	ni	.EI	Ē	c	··	Ξ	in	<i>د</i> .	ç	i	ċ	Ξ.	.Ξ	c.	Ē	ni	.E	iu	Ξ	.⊑	ij.	<i>د</i> ٠
	uo	instrumentati	SW	none	none	SW	SW	none	SW	SW	swEX	SW		SW	none	SW	none	SW	swAJ	SW	none	SW	none	none	none	none	SW	none	none	none	swAJ
ent		placement	ont	na	ont	all	Ξ	na	ont	na	.EI	out		Ħ	ont	in	ont	ij	all	all	na	all	ont	ont	ont	na	all	ont	ont	all	ij.
Deployment		architecture	၁	р	၁	၁	၁	ပ	ပ	С	ပ	၁		၁	၁	С	ပ	၁	ပ	С	c	р	၁	၁	С	၁	р	၁	၁	၁	၁
Dep	uo	synchronisati	sync	na	sync	async	sync	na	async	na	sync	sync		async	all	sync	async	sync	all	sync	na	all	i	async	async	na	all	sync	async	all	all
		stage	all	JJo	uo	all	uo	JJo	all	Дo	on	ou	-	uo	all	on	on	on	all	all	JJo	all	on	all	on	off	all	all	uo	all	on
		execution	р		р	all	р		all		р	р	-	p	р	i		þ		þ		ъ	р			all	. T	р		þ	ъ
		generation		е		e	ပ	e	ပ	na	o			o	o	e	e		е	i	o	na		e	e		е	ij			
		properties	s, c	s, c	ç	s, c	ç.	٠	s, i, a	s, c	s, c, i	s, c	c		s, c, i	all	٠.	٠	all	i	s, c, i	s	ç	all	s, i, a	s, c	s, i	¿	s	s, c, i	<i>-</i> -
Monitor	decision procedure	realisation	analytical and rewrite-based	analytical	automata-based (union-find)	analytical	assertion checking	automata-based	automata-based	analytical	automata-based	dynamic	programming	time-triggered verification	rewrite-based	automata-based	automata-based	ż	rewrite-based	(see JavaMOP)	SMT-based	automata-based	i	Stream-based	automata-based	OCL constraint solver	automata-based	CCSL evaluation	automata-based	rewrite-based	automata-based
		mgiberaq	р	р	0	р	all	р	0	р	0	р		0	р	0	р	na	0	all	р	0	0	0	q	р	all	р	0	all	0
		yilsbom	J	all	Ŧ	all	р	J	Ŧ	all	f	d	٠	-	na	all	all	na	all	all	all	Ţ	all	all	all	f	all	all	ų.	all	all
		physical fig.	de	di	none	de	na	none	all	de	Ĥ	all		none	none	none	ij	na	all	di	£.	ij	di	qe	de	d;	di	all	de	di	ij
ion	explicit	logical E	tot	tot	tot	par	na	tot	tot	tot	tot	tot	,	tot	tot	tot	tot	na	tot	tot	tot	tot	tot	tot	tot	tot	tot	par	tot	tot	tot
Specification	ex)	ındıno	seq(v, w)	(v)gus	sng(v)	seq(v,w)	seq(v)	(v)gus	sng(v, w, r)	sng(w)	seq(v)	seq(v)		sed(v)	seq(v)	sng(v)	seq(v)	na	seq(v)	sng(w)	sng(v)	(v) Sug	seq(v)	(v)bes	seq(v)	sng(v)	seq(v)	seq(v)	seq(v)	sng(w)	sng(v)
		data	۵	۵	v	တ	O	۵		၁	O	S		۵	ပ	d	۵	na	ပ	s	۵	ပ	S	s	ပ	۵	d	۵	۵	ပ	S
		inplicit	none	none	none	none	ms, tc, dmz, bc	none	none	none	none	none		none	none	none	none	ms	none	none	none	none	none	none	none	none	none	none	none	none	none
		Tool	Montre	MTL-MR	Mufin	nfer	OpenJML	OptySim	Orchids	ParTraP	Proactive Libraries	Reelay	, and	KilHM	RML	RMOR	R2U2	RTC	RuleR	RV-Monitor	SOLOIST- ZOT	StateRover	STePr	StreamLAB	Striver	TemPsy- Check	THEMIS	TimeSquare	TiPEX	TraceContract	VALOUR

Table 4: Classification of participating tools (part 2).

5.1 General Remarks and Underdeveloped Taxonomy Parts

Here we discuss some general observation on the sample of tools that were classified according to our taxonomy. We also discuss details and differences between the tools that are not properly captured by the taxonomy due to its generality.

Specification. The majority of the classified tools use explicit specifications. Among them, the majority considers totally-ordered logical time. There is an even split between propositional and parametric tools and between the tools with different approaches to physical time.

Among the tools supporting implicit specifications, only BBAC, CNAC, and RTC tools do not additionally support some form of explicit specification. Such tools are hard to classify according to the concepts related to the explicit specification. Tools that support both types of specification are E-ACSL, JPaX, and OpenJML.

Regarding the data support in explicit specifications, there is an (almost) uniform presence of the tools that support propositional, simple parametric, and complex parametric specifications. Note that in our classification we assume that the support for complex objects as parameters subsumes the support for simple (primitive) parameters, which in turn subsumes the support for propositions. We normalised questionnaire answers with respect to this assumption.

Most of the tools use discrete time domain in their specification formalism, with 10 tools using both discrete and dense time domains. Some tools that use discrete time (e.g., Reelay) interpret the received observations as if (implicitly) separated by a unit of physical time. Others (e.g., Aerial) use explicit timestamps, assumed available in the input. Unfortunately, our taxonomy does not distinguish between these two ways of interpreting physical time. In general, the concept of physical time should be extended beyond only considering how the tool's specification formalism defines the time domain. It should additionally describe how the tool handles time in practice. The current taxonomy is imprecise as, for instance, we assume that tools working with the dense time domains use an appropriate dense time approximation in their implementations.

Tools DANA, Eagle, LogScope, MarQ, Orchids, and RuleR use a time domain based on the data they read from the trace. We therefore decided to classify them as working with both discrete and dense time domains.

For the physical time, which is explicitly available in the form of timestamps, it is worth noting *when* it was measured. Such a concern is widely known in stream processing, which distinguishes between various moments when the input of a stream processor is tagged with physical time. In the RV setting, if an observation is tagged at the moment of its occurrence within the monitored system, it is tagged with its *creation time*. This corresponds to *event time* in stream processing terminology [5]. If an observation is tagged when

it is sent to the monitor, it is tagged with its *emission time*. Outline RV tools that do not provide their own instrumentation often assume that their input contains either the creation or emission times. The RV tools that do not receive timestamped observations, tag them either with their *ingestion time* (i.e., the time an observation is received), or with their *processing time* (i.e., the time when an observation is first used in the monitor's internal computation). Our taxonomy is not refined to include this distinction, although some classified tools differ with respect to this concept.

The distinction between operational and declarative specification languages results in two sets of tools of roughly the same size. A total of 10 tools supports both paradigms.

Monitor. Some parts of the taxonomy were fairly straightforward to complete (e.g., deployment), whereas others were more controversial. The most discussed part of the taxonomy was the monitor concept as the term "monitor" is highly overloaded in the RV community and many approaches do not explicitly define the notion of a monitor. In the end, we decided to split monitor generation from its execution, as there is not necessarily a close link between the two concepts.

Although each tool uses custom realisations of its decision procedures, many of the tool authors opted for the (more generic) fixed answer (e.g., analytical, automata-based, or rewrite-based) in the questionnaire. This shows that despite the versatility of the decision procedures, we managed to achieve a good high-level classification.

Regarding the properties of the decision procedures, we have to stress that the values reported in the classification are those provided by the authors. Based on our assessment of the questionnaire answers, we can conclude that, in most cases, the authors did not consider the properties as defined in this article, but rather as they are defined in the respective tool references. Nevertheless, we decided to include this information in the classification.

Deployment. The majority of tools are online – it is perhaps worth observing that RV-Monitor added an offline interface for the competition. In our previous classification [79] only one tool was purely offline, while classification in this article contains 13 such tools.

The exclusively offline tools have *na* in the synchronisation column. A larger fraction of the rest of the (online) tools are synchronous rather than asynchronous.

Unlike in our previous classification [79], this classification contains five tools with a decentralised architecture. THEMIS tool is the only tool that additionally supports a decentralised specification formalism. Although initially declared as decentralised by the tool authors, StreamLAB and Proactive Libraries are classified as centralised, since there is not enough evidence to support the tools' decentralised nature.

Regarding the monitoring placement, outline tools are more commonly developed. Outline tools are typically domain-independent and designed as general-purpose tools. This is confirmed by the fact that all tools that do not provide instrumentation (which is problem-specific) are outline. Note that, according to our taxonomy offline tools do not have a placement and hence are classified as *na* with respect to this criterion. However, our definition of placement allows us to treat offline tools as outline, since they execute in a separate memory space from the monitored system.

Interference. The concept of interference is one of the most underdeveloped parts of the taxonomy. Unfortunately, the questionnaire answers were mostly fixed, hence not helpful in refining the taxonomy. The only conclusive trend is that offline tools that do not provide instrumentation are non-invasive.

Reaction. Almost all the tools provide some form of output, which we classify as a passive reaction. In our classification we see that the offline tools do not provide active reaction, which means that there is a relation between these two major concepts in our taxonomy. Based on our classification GREP, Proactive Libraries, and TiPEX are the only tools that provide full specification enforcement. Besides active reaction, some of these tools provide a passive output as well. For instance GREP outputs additional feedback on whether the outcome of the enforcement was successful.

Other RV tools that allow for some form of active reaction either stop the system with an exception or call some of the recovery routines. Contract Larva is the only tool that allows rolling back of the system to a last correct state. The authors of Eagle, JPaX, Larva, Orchids, RMOR, and RuleR provided similar custom answers in the questionnaire. Namely, they allow for custom user code to be executed upon specification violation. We decided to classify them as raising exceptions and we note that our taxonomy is not precise enough to distinguish whether the exceptions are handled with pre-defined or user-defined procedures.

The RV tools that exclusively react in a passive way usually provide the specification output as their output. BeepBeep 3, DecentMon, ParTraP, StreamLAB, and THEMIS provide statistics, while Breach, CPSDebug, InterAspect, JavaMOP, LogFire, LogScope, Montre, ParTraP, and RV-Monitor provide some form of explanations. Finally, DANA, Modbat, OpenJML, TraceContract, and VALOUR provide output that covers all possibilities enumerated in our taxonomy. We note that, the taxonomy is not exhaustive in this respect, since some RV tools provide other kinds of output. For instance, MonPoly checks if its input specification belongs to the monitorable fragment and if not provides feedback to the user. Such monitoring output is not covered by our taxonomy.

Trace. Another area that was difficult for the classification effort was the relation between the trace model and the observed trace. It would be wrong to conflate the two, however often these concepts overlap. On the other hand, many tools do not formally express the notion of a trace, which makes this part of the classification significantly harder.

Almost all the tools consider events as observations and use event-triggered sampling. ARTiMon, DecentMon, E-ACSL, Montre, RiTHM, and THEMIS tools only consider states. Some event-triggered tools support timers (e.g., Larva), hence we also consider them to use time-triggered sampling.

All tools monitor precise traces and a significant majority evaluates specifications over observations made at individual time points. Tools ARTiMon, Breach, CPSDebug, Montre, nfer, and Reelay evaluate specifications over observations coming from time intervals, with Reelay performing the evaluation over both time points and intervals in the trace.

The trace part of our taxonomy focuses on the characteristics of a single trace. This excludes parts of the runtime verification community that deal with hyperproperties, i.e., properties of sets of traces. This may explain why no RV tools for hyperproperties such as RVHyper [83] participated in our questionnaire. On the other hand, the same characteristics of traces (e.g., denoting which information they carry and how they are evaluated) apply to sets of traces. Nevertheless, we leave the precise characterisation of RV tools for hyperproperties within our taxonomy as future work.

Application area. Many of the tools were not developed with a concrete application area in mind, making this part of the taxonomy less relevant. However, in cases where an application exists it is significant. For example, R2U2 is designed to monitor unmanned aerial vehicles and this is heavily reflected in the tool's design.

Although majority of questionnaire answers chose *property verification* (which is a part of the *analysis* concept), this part on the taxonomy is very interesting when refined, especially in certain cases when the application area significantly influences the tool design.

5.2 Multiple classification entries

During the process of classification, some tools were classified multiple times. Specifically, Aerial, ARTiMon, Beep-Beep 3, DANA, detectEr, Larva, LogFire, MarQ, MonPoly, and TemPsy-Check tools have duplicate entries in the classification, coming either from our previous classification [79] or from multiple answers provided by the tool authors in the questionnaire. The classification entries provided by us are denoted with the × symbol in Table 5 in the *Author's input* column. Otherwise, tool author's entries are denoted with the ✓ symbol. All entries in Table 5 are shown in their genuine

	1	Author's inpu	>	>	×	 >	×	>	>	×	>	×	>	×	>	×	>	>	>	×	×	>	×	>
		Application a		pv	٠	pv, fp, td	i	pv, td, cq	pv, td, cq	;	all	5	pv	5	pv, cq	i	, td, cq		pv, td	٠.	pv	pv, td	3	pv, cd
_		Iapolii				ρ	_	pv	pv		=	L	=		i.		f pv,		f l	=		_	٠	J I
		precision	j.	p i	p i	р	j d	p i	p i	p i	p all	j.	p all	p j	p i	p 1	p i	ď	p 1	p all	na	p i	ď	p 1
(1)	_	evaluation	p I	р	<u></u>		p l	p I	p I	l d	Ь	l d	p 1	p I	Ь	p I	р	p I	p I	p l	n d	p I	р	b l
Trace	_	gnilqms	et 1	et 1	et	et	et 1	et	et 1	et 1	all 1	et 1	et 1	et 1	all 1	et 1	et	et	et 1	et 1	et 1	na	et 1	et 1
•		noisemroini	o	9	e	Timed states	e	9	e	e	all	e	э	e	all	e	e	e	е (e	e	e r	e	9
Reaction		passive	os	os	os	Depends on the usage	os	SO	so, st	os	all	os	OS	os	os	os	so, e	os	SO	os	SO	so	os	all
Reac		active	none	na	none	Depends on the usage	none	na	na	none	r, ex	none	na	r	user specified	none	na	none	na	none	na	na	none	na
	_	Interference	ç	Ē	ç.	ii	į	Ξ.	ni	ç.	ii.	٠.	[all	۶.	ii	6	.EI	٠.	in	ç.	ΙΙ	na	٠.	na
	uc	instrumentati	none	na	none	SW	SW	na	na	ċ	SW	SW	swVM	SW	swAJ	none	na	SW	swAJ	none	na	na	none	na
Deployment		placement	ont	ont	out	ont	out	out	out	ç.	ont	.5	ont	all	ont	out	all	all	out	ont	ont	ont	ont	na
ploy		architecture	၁	၁	၁	၁	၁	ပ	၁	၁	ပ	၁	all	၁	၁	၁	၁	၁	С	၁	ပ	၁	၁	၁
De	uo	synchronisatio	none	na	none	sync	all	async	async	sync	async	all	async	all	sync	sync	all	sync	sync	none	async	async	na	na
_		stage	on	all	on	all	ou	all	all	on	all	on	on	ou	on	all	all	all	all	on	all	all	JJo	off
		execution				р	р		all	р	all		р	р	р	р	ъ	Р						all
		generation						all	all		all	e	е	e	na				i-		na	na		
or	ıre	properties	i	s, c, i	i	s, i	ċ	s, c, i	s, c, i	¿	all	ċ	s, i, a, (partial) c	i	Depends on the usage	i	all	i	s, i, a	¿	i, s, c	s, c	ં	s, c
Monitor	decision procedure	noihsation	dynamic programming	dynamic programming	i	Time functions ()	stream-processing	transducers on streams	automata-based	i	automata- and rewrite-based	dynamic programming	automata-based	automata-based	automata-based	RETE	rewrite-based	automata-based	automata-based	first-order queries	analytical	analytical	OCL constraint solver	analytical
		mgiberaq	р	Ъ	р	р	all	all	all	0	0	р	р	0	0	0	all	0	0	р	р	р	р	р
		ytilsbom	all	all	all	all	J	all	all	all	all	J	J	J	na	all	all	J	J	all	all	all	all	J
n	it	physical fi	if	ib	all	all	none	di	di	de	data	par none	di	di	de	tot none	data	di	data	di	di	di	iþ	Ġ.
catio	explicit	logical	tot	tot	tot	tot	tot	tot	tot	tot	all	paı	all	tot	tot	tot	tot	tot	tot	tot	tot	tot	tot	tot
Specification	e	ındıno	seq(v)	seq(v)	seq(v)	seq(v)	seq(v)	seq(v)	seq(v)	seq(v)	seq(v)	sng(v)	sng(v)	(v)gns	sng(v)	sng(w)	sng(v, w) tot data	sng(v)	sng(v)	seq(v)	seq(v, w)	seq(v)	sng(v)	sng(v)
		data	۵	۵	s	S	ပ	all	ပ	۵	all	s	O	s	all	s	all	s	s	S	b, s	s	۵	۵
		implicit	none	none	none	none	none	none	none	none	none	none	none	none	none	none	none	none	none	none	none p	none	none	none
Tool				Aerial	ARTiMon	ARTiMon	BeepBeep 3	BeepBeep 3	BeepBeep 3	DANA	DANA	detectEr	detectEr	Larva	Larva	LogFire		MarQ	MarQ	MonPoly	MonPoly	MonPoly		TemPsy-Check

Table 5: Duplicate tool entries encountered during the classification with the custom answers shown in **bold**.

form, with custom answers shortened for space reasons and denoted in bold. The classification discrepancies in cases of Aerial and MarQ tools are particularly interesting and may hint at our own inconsistent treatment of the taxonomy, since we are also the tools' authors.

All the taxonomy concepts where the multiple classification entries agree were adopted into the final classifications. The decision procedure *properties*, *interference*, and *application area* concepts are not present in the previous classification [79], hence we simply adopt the new values instead of the insufficient information (?) symbol for all the tools. In the case of the non-highlighted concepts where disagreement exists we adopted the input from the authors.

In some cases the changes in the final classification are due to normalisation of the classification values explained previously. For instance, value c in the *data* column subsumes the other values and essentially means *all*. Similarly, value s subsumes p, hence we write p,s instead. The custom answer *data* in the *physical time* column is replaced with value *all*. In the *architecture* column we changed all *all* values into *d* values, since decentralised tools can be trivially run in a centralised fashion. If a tool does not provide instrumentation we classify it with value *none*, rather than *na*. In the *active reaction* column, offline tools are classified with value *na*, since they are not able to perform any active reaction. On the other hand, online tools that do not provide any active reaction are classified with a value *none*. The rest of the cases we highlighted in grey and we discuss them individually.

The Aerial tool is classified twice by us and the classifications are (mostly) consistent. The tool is designed to be online, but can be used for offline monitoring as well, which explains the difference in the *stage* column. After reviewing Aerial's code, we classified it as a synchronous tool. Both of the original answers ignore synchronisation due to the misconception that a tool when run as a black box can consume multiple events without explicitly halting to produce its output. However, this is facilitated by operating system's buffers, which have a limited size.

ARTiMon obtains information about timed states from its input trace, hence we classify its trace information to be *states*. The vague custom answers in the reaction part of the taxonomy led us to review ARTiMon's documentation. However, we were unable to find any details about its active reaction capabilities, nor about configurable passive reaction.

Regarding BeepBeep 3, the sources of the three classification entries are two questionnaire answers by the author and our previous classification. The main difference between the two answers from the author is the decision procedure, so we decided to keep the second (more general) entry in our main classification and list the two decision procedures explicitly. We opted to write *none* for its physical time support, since this is the trait of the specification language and BeepBeep 3 does not support metric specifications. The generation and

execution parts of the taxonomy have a very general description, hence understandably they are hard to discern. After analysing the tool more closely we decided to classified as implicitly generated and directly executed.

After considering DANA's documentation, we concluded that it focuses on events as the source of the trace information (rather than on both events and states). The tool relies on stereotyped UML state machines to specify allowed sequences of events, which are obtained from messages generated by the system through a mapping defined in the interface and event definition models [70]. After studying the tool more closely we decided to classify it as explicitly generated and directly executed.

We treat detectEr's partial completeness as completeness, since the definition of completeness changes for each tool. Still, we document its specification formalism's supported fragment in Table 1.

Larva supports dynamic automata with timers and events (DATEs) as its specification formalism. Since DATEs are forward-reading automata, we classify Larva to support future modalities. As for the properties of Larva's decision procedure, we did not have enough information to obtain a definitive classification. We also added the support for *exceptions* in Larva's active reaction classification, which is consistent with our classification of other tools where authors provided a similar custom answer. After studying the tool more closely we decided to classify it as explicitly generated.

Regarding MonPoly, we have classified it to additionally provide witnesses as a part of its specification output, since for each verdict it outputs bindings of free variables that violate the specification. After a closer inspection of the tool, we realised that MonPoly supports both discrete and dense physical time. Interestingly, the classification entries from multiple authors all claimed discrete time support only. We also classified MonPoly as an implicitly generated monitor, since it does not explicitly generate code for its input specifications. MonPoly processes events one by one as they arrive (hence it is event-triggered) and it can be invoked (by means of a flag) to monitor based on either MFOTL's finite or infinite trace semantics. We also adopt a more refined description of its decision procedure.

Finally, the TemPsy-Check's companion tool provides richer passive reaction (e.g., explanations), but not TemPsy-Check itself. Hence, we opt for a more conservative classification. Like in the case of MonPoly, we use a more descriptive variant of the decision procedure.

5.3 Underpopulated Parts of the Taxonomy

The classification unveils parts of the taxonomy that are not populated by any tools. We discuss the main ones here and hypothesise as to why this might be the case.

Decentralised architecture. Decentralisation seems to be an area that has not received much attention. It may be due to its inherent complexity. There may also be inter-dependencies with the monitoring setting (e.g. the language of interest) that make such an approach more complex. Furthermore, the selection of the RV tools based on the participation in the competitions might have contributed to this topic being underrepresented: the competitions did not focus on the distributed setting.

Monitoring states. Only a small number of the tools in our classification monitor states of a program directly. This could be a result of the popularity of event-oriented specification formalisms. It could also be caused by the bias of the RV community (and thus our classification) towards tools with explicit specifications, while many of the tools that support implicit specifications work with state information. We have remarked this in the paragraph on the threats to validity in Section 4. Nevertheless, our classification provides an interesting insight: the commonly stated dichotomy between observing events or states is not reflected in practice. Furthermore, the distinction between states and events is not always clear: it is always possible to encode state as a pair of (start and end) events, while some inline tools allow specifications to directly query the current runtime state of the monitored system.

Richer reactions. Most tools only provide passive reactions and the active reactions provided were fairly weak. It would be interesting to see more work in the areas of enforcement, recovery, and explanations for declarative specifications.

Hardware instrumentation. All the classified tools either provide software instrumentation or no instrumentation at all. We hypothesise that R2U2 has some hardware instrumentation capabilities due to its application area. However, we have not received any direct input from the tool's authors. Besides the influence of the application area, hardware instrumentation may arise from the monitor implementation technologies. For instance, in approaches where monitors are compiled directly to configurable hardware components.

Monitoring imprecise traces. None of the classified tools support imprecision in their input traces. Approaches dealing with some types of imprecision exist. For instance, monitoring traces with imprecise timestamps [35], or traces with incomplete events or inconsistencies in event sources [34], or even purposefully omitting events when sampling [155]. Authors of the tools that support these ideas have not participated in our questionnaire.

5.4 Relation to the Previous Taxonomy

We briefly compare our taxonomy to the previous most complete taxonomy for runtime verification [64]. The context of this taxonomy is slightly different as their focus was software-fault monitoring. We have chosen to focus more on issues related to the monitoring of *explicit specifications* and include fewer operational issues. Delgado et al. identify four top-level concepts: *Specification*, *Monitor*, *Event-Handler*, and *Operational Issues*. Below we summarise the most significant differences in each area.

Specification. In the previous taxonomy the focus is more on the kind of property being captured (e.g. safety) and the abstraction at which the property is captured (e.g. whether it directly refers to implementation details). There is little discussion on handling of data or modalities (although one concept is *language type* which may be algebra, automata, logic, or HL/VHL). They also consider which parts of a program are (or can be) instrumented as part of the specification.

Monitor. Here, Delgado et al. again focus on the instrumentation, which this article does not consider in depth. We rather tend to draw a clear line between instrumentation and monitoring. They differentiate whether instrumentation is manual or automatic. The key observation here is that they view placement slightly differently, as they classify monitoring occurring using different resources (e.g. running in a different process) as offline. We refer to [24] for a discussion on the recent alternatives when considering instrumentation.

Event-Handler. This concept corresponds to our concept of *reaction* and its sub-concepts are subsumed by ours.

Operational issues. This is a concept that we have not considered in our taxonomy. It focuses on different source program types, i.e., the types of tools that can work in limited operational environments. For example, it is relevant whether an RV tool only works with a monitored system written in Java, or with a particular dependency available (e.g., a specific piece of hardware). This concept emphasises the overall maturity and usability of an RV tool.

While we think that our taxonomy would benefit from such a concept, the classification of RV tools would become significantly more difficult. In practice, we found that many RV tools are actively developed and data relevant for this concept may quickly become outdated.

Application areas. The chosen categories in the application areas part of the taxonomy are somewhat subjective and should be thought as examples. A rigorous classification of application areas for runtime verification is out of the scope of this article. We refer to [147] for a recent discussion on

the future challenges of runtime verification in various application areas categorised as distributed systems, hybrid and embedded systems, hardware, security and privacy, transactional information systems, contracts and policies, and huge, reliable or approximated domains.

6 Conclusion and Future Work

We have introduced a taxonomy for classifying runtime verification tools and used it to classify 60 tools. To our knowledge, this is the most comprehensive classification of existing runtime verification tools.

We believe that the proposed taxonomy and the classification activity carried out in this article are important for a number of reasons. Firstly, the taxonomy fixes shared terminology and dimensions for discussing RV tools – it is very important that the community has a shared language for what it does. Secondly, the classification exercise gives an overview of comparable tools, making it more straightforward to identify the tools against which new contributions should be compared. Additionally, the taxonomy can help shape evaluation and benchmark activities in general, in particular the design of competitions. Finally, we believe this kind of activity can identify interesting directions for future research, in particular in underpopulated areas of the taxonomy.

We consider our work ongoing and plan to continue refining the proposed taxonomy and extending the tool classification with new tools. We are also working on a visualisation tool that would provide an easier way to interactively browse, update, and extend the taxonomy and the classification.

Acknowledgement. The authors warmly thank Martin Leucker for the early discussions on the taxonomy and its mind map representation. This article is based on work from COST Action ARVI IC1402 [4], supported by COST (European Cooperation in Science and Technology). In particular, the taxonomy and classification benefited from discussions within working groups one and two of this action. We would also like to acknowledge input from participants of Dagstuhl seminar 17462 [95]. We thank anonymous RV and STTT reviewers for their input that helped us to improve the presentation of this work and to refine the taxonomy. Finally, we would like to thank all the tool authors who contributed to the tool classification. The research is partially supported by the Swiss National Science Foundation grant "Big Data Monitoring" (167162), the US Air Force grant "Monitoring at Any Cost" (FA9550-17-1-0306), and by H2020-ECSEL grants CPS4EU 2018-IA call - Grant Agreement number 826276.

References

IC1402 Runtime Verification beyond Monitoring (ARVI). https://www.cost-arvi.eu/

- Xposed. URL https://repo.xposed.info/
- Ahishakiye, F., Jaksic, S., Lange, F.D., Schmitz, M., Stolz, V., Thoma, D.: Non-intrusive MC/DC measurement based on traces. In: D. Méry, S. Qin (eds.) 2019 International Symposium on Theoretical Aspects of Software Engineering, TASE 2019, Guilin, China, July 29-31, 2019, pp. 86–92. IEEE (2019). DOI 10.1109/ TASE.2019.00-15
- Ahrendt, W., Artho, C., Colombo, C., Falcone, Y., Krstić, S., Leucker, M., Lorber, F., Lourenço, J., Mariani, L., Sánchez, C., Schneider, G., Stolz, V.: COST action IC1402 ARVI: Runtime verification beyond monitoring – activity report of working group 1. CoRR abs/1902.03776 (2019)
- Akidau, T., Bradshaw, R., Chambers, C., Chernyak, S., Fernández-Moctezuma, R., Lax, R., McVeety, S., Mills, D., Perry, F., Schmidt, E., Whittle, S.: The dataflow model: A practical approach to balancing correctness, latency, and cost in massive-scale, unbounded, out-of-order data processing. PVLDB 8(12), 1792–1803 (2015)
- Ancona, D., Ferrando, A., Mascardi, V.: Comparing trace expressions and linear temporal logic for runtime verification. In: E. Ábrahám, M.M. Bonsangue, E.B. Johnsen (eds.) Theory and Practice of Formal Methods - Essays Dedicated to Frank de Boer on the Occasion of His 60th Birthday, *LNCS*, vol. 9660, pp. 47–64. Springer (2016)
- Ancona, D., Ferrando, A., Mascardi, V.: Parametric runtime verification of multiagent systems. In: K. Larson, M. Winikoff, S. Das, E.H. Durfee (eds.) Proceedings of the 16th Conference on Autonomous Agents and MultiAgent Systems, AAMAS 2017, São Paulo, Brazil, May 8-12, 2017, pp. 1457–1459. ACM (2017)
- 8. Artho, C., Seidl, M., Gros, Q., Choi, E., Kitamura, T., Mori, A., Ramler, R., Yamagata, Y.: Model-based testing of stateful apis with modbat. In: M.B. Cohen, L. Grunske, M. Whalen (eds.) 30th IEEE/ACM International Conference on Automated Software Engineering, ASE 2015, Lincoln, NE, USA, November 9-13, 2015, pp. 858–863. IEEE Computer Society (2015)
- Artho, C.V., Biere, A., Hagiya, M., Platon, E., Seidl, M., Tanabe, Y., Yamamoto, M.: Modbat: A model-based API tester for eventdriven systems. In: V. Bertacco, A. Legay (eds.) Hardware and Software: Verification and Testing - 9th International Haifa Verification Conference, HVC 2013, Haifa, Israel, November 5-7, 2013, Proceedings, *LNCS*, vol. 8244, pp. 112–128. Springer (2013)
- Attard, D.P., Francalanza, A.: A monitoring tool for a branching-time logic. In: Y. Falcone, C. Sánchez (eds.) Runtime Verification

 16th International Conference, RV 2016, Madrid, Spain, September 23-30, 2016, Proceedings, *LNCS*, vol. 10012, pp. 473–481.
 Springer (2016)
- Attard, D.P., Francalanza, A.: Trace partitioning and local monitoring for asynchronous components. In: A. Cimatti, M. Sirjani (eds.) Software Engineering and Formal Methods - 15th International Conference, SEFM 2017, Trento, Italy, September 4-8, 2017, Proceedings, LNCS, vol. 10469, pp. 219–235. Springer (2017)
- 12. Azzopardi, S., Colombo, C., Ebejer, J.P., Mallia, E., Pace, G.: Runtime verification using VALOUR. In: G. Reger, K. Havelund (eds.) RV-CuBES 2017, *Kalpa Publications in Computing*, vol. 3, pp. 10–18. EasyChair (2017)
- Babenko, A., Mariani, L., Pastore, F.: AVA: automated interpretation of dynamically detected anomalies. In: G. Rothermel, L.K. Dillon (eds.) Proceedings of the Eighteenth International Symposium on Software Testing and Analysis, ISSTA 2009, Chicago, IL, USA, July 19-23, 2009, pp. 237–248. ACM (2009)
- Barringer, H., Falcone, Y., Havelund, K., Reger, G., Rydeheard, D.E.: Quantified event automata: Towards expressive and efficient runtime monitors. In: D. Giannakopoulou, D. Méry (eds.) FM 2012, LNCS, vol. 7436, pp. 68–84. Springer (2012)

- Barringer, H., Goldberg, A., Havelund, K., Sen, K.: Program monitoring with LTL in EAGLE. In: 18th International Parallel and Distributed Processing Symposium (IPDPS 2004), CD-ROM / Abstracts Proceedings, 26-30 April 2004, Santa Fe, New Mexico, USA. IEEE Computer Society (2004)
- Barringer, H., Goldberg, A., Havelund, K., Sen, K.: Rule-based runtime verification. In: B. Steffen, G. Levi (eds.) Verification, Model Checking, and Abstract Interpretation, 5th International Conference, VMCAI 2004, Venice, Italy, January 11-13, 2004, Proceedings, LNCS, vol. 2937, pp. 44–57. Springer (2004)
- Barringer, H., Groce, A., Havelund, K., Smith, M.H.: An entry point for formal methods: Specification and analysis of event logs. In: M.L. Bujorianu, M. Fisher (eds.) Proceedings FM-09 Workshop on Formal Methods for Aerospace, FMA 2009, Eindhoven, The Netherlands, 3rd November 2009., EPTCS, vol. 20, pp. 16–21 (2009)
- Barringer, H., Groce, A., Havelund, K., Smith, M.H.: Formal analysis of log files. JACIC 7(11), 365–390 (2010)
- Barringer, H., Havelund, K.: Tracecontract: A scala DSL for trace analysis. In: M.J. Butler, W. Schulte (eds.) FM 2011: Formal Methods - 17th International Symposium on Formal Methods, Limerick, Ireland, June 20-24, 2011. Proceedings, *LNCS*, vol. 6664, pp. 57–72. Springer (2011)
- Barringer, H., Rydeheard, D.E., Havelund, K.: Rule systems for run-time monitoring: from eagle to ruler. J. Log. Comput. 20(3), 675–706 (2010)
- Bartocci, E., Bonakdarpour, B., Falcone, Y.: First international competition on software for runtime verification. In: B. Bonakdarpour, S.A. Smolka (eds.) Runtime Verification - 5th International Conference, RV 2014, Toronto, ON, Canada, September 22-25, 2014. Proceedings, *LNCS*, vol. 8734, pp. 1–9. Springer (2014)
- Bartocci, E., Falcone, Y. (eds.): Lectures on Runtime Verification

 Introductory and Advanced Topics, LNCS, vol. 10457. Springer
- Bartocci, E., Falcone, Y., Bonakdarpour, B., Colombo, C., Decker, N., Havelund, K., Joshi, Y., Klaedtke, F., Milewicz, R., Reger, G., Rosu, G., Signoles, J., Thoma, D., Zalinescu, E., Zhang, Y.: First international competition on runtime verification: rules, benchmarks, tools, and final results of CRV 2014. STTT pp. 1–40 (2017)
- Bartocci, E., Falcone, Y., Francalanza, A., Reger, G.: Introduction to runtime verification. In: E. Bartocci, Y. Falcone (eds.) Lectures on Runtime Verification - Introductory and Advanced Topics, *LNCS*, vol. 10457, pp. 1–33. Springer (2018)
- Bartocci, E., Manjunath, N., Mariani, L., Mateis, C., Nickovic, D.: Automatic failure explanation in CPS models. CoRR abs/1903.12468 (2019). URL http://arxiv.org/abs/1903.12468
- Basin, D., Bhatt, B.N., Krstić, S., Traytel, D.: Almost event-rate independent monitoring. Formal Methods in System Design (2019)
- Basin, D., Bhatt, B.N., Traytel, D.: Almost event-rate independent monitoring of metric temporal logic. In: A. Legay, T. Margaria (eds.) TACAS 2017, *LNCS*, vol. 10206, pp. 94–112. Springer (2017)
- Basin, D., Harvan, M., Klaedtke, F., Zalinescu, E.: MONPOLY: monitoring usage-control policies. In: S. Khurshid, K. Sen (eds.) RV 2011, LNCS, vol. 7186, pp. 360–364. Springer (2011)
- Basin, D., Klaedtke, F., Marinovic, S., Zalinescu, E.: Monitoring of temporal first-order properties with aggregations. Formal Methods in System Design 46(3), 262–285 (2015)
- Basin, D., Klaedtke, F., Müller, S., Zalinescu, E.: Monitoring metric first-order temporal properties. J. ACM 62(2), 15:1–15:45 (2015)
- Basin, D., Klaedtke, F., Zalinescu, E.: The MonPoly monitoring tool. In: G. Reger, K. Havelund (eds.) RV-CuBES 2017, Kalpa Publications in Computing, vol. 3, pp. 19–28. EasyChair (2017)

- Basin, D., Krstić, S., Traytel, D.: AERIAL: almost event-rate independent algorithms for monitoring metric regular properties. In: G. Reger, K. Havelund (eds.) RV-CuBES 2017, *Kalpa Publications in Computing*, vol. 3, pp. 29–36. EasyChair (2017)
- Basin, D., Krstić, S., Traytel, D.: Almost event-rate independent monitoring of metric dynamic logic. In: S.K. Lahiri, G. Reger (eds.) RV 2017, LNCS, vol. 10548, pp. 85–102. Springer (2017)
- Basin, D.A., Klaedtke, F., Marinovic, S., Zalinescu, E.: Monitoring compliance policies over incomplete and disagreeing logs. In:
 S. Qadeer, S. Tasiran (eds.) Runtime Verification, Third International Conference, RV 2012, Istanbul, Turkey, September 25-28, 2012, Revised Selected Papers, *LNCS*, vol. 7687, pp. 151–167. Springer (2012)
- Basin, D.A., Klaedtke, F., Marinovic, S., Zalinescu, E.: On realtime monitoring with imprecise timestamps. In: B. Bonakdarpour, S.A. Smolka (eds.) Runtime Verification - 5th International Conference, RV 2014, Toronto, ON, Canada, September 22-25, 2014. Proceedings, LNCS, vol. 8734, pp. 193–198. Springer (2014)
- Bauer, A., Falcone, Y.: Decentralised LTL monitoring. Formal Methods in System Design 48(1-2), 46–93 (2016)
- 37. Bersani, M.M., Bianculli, D., Ghezzi, C., Krstić, S., San Pietro, P.: SMT-based checking of SOLOIST over sparse traces. In: S. Gnesi, A. Rensink (eds.) Fundamental Approaches to Software Engineering 17th International Conference, FASE 2014, Held as Part of the European Joint Conferences on Theory and Practice of Software, ETAPS 2014, Grenoble, France, April 5-13, 2014, Proceedings, LNCS, vol. 8411, pp. 276–290. Springer (2014)
- Bersani, M.M., Bianculli, D., Ghezzi, C., Krstić, S., San Pietro,
 P.: Efficient large-scale trace checking using mapreduce. In: L.K.
 Dillon, W. Visser, L. Williams (eds.) Proceedings of the 38th
 International Conference on Software Engineering, ICSE 2016,
 Austin, TX, USA, May 14-22, 2016, pp. 888–898. ACM (2016)
- Bianculli, D., Ghezzi, C., Krstić, S.: Trace checking of metric temporal logic with aggregating modalities using mapreduce. In: D. Giannakopoulou, G. Salaün (eds.) Software Engineering and Formal Methods - 12th International Conference, SEFM 2014, Grenoble, France, September 1-5, 2014. Proceedings, *LNCS*, vol. 8702, pp. 144–158. Springer (2014)
- Bianculli, D., Ghezzi, C., Krstić, S., San Pietro, P.: Offline trace checking of quantitative properties of service-based applications. In: 7th IEEE International Conference on Service-Oriented Computing and Applications, SOCA 2014, Matsue, Japan, November 17-19, 2014, pp. 9–16. IEEE Computer Society (2014)
- 41. Bianculli, D., Ghezzi, C., San Pietro, P.: The tale of SOLOIST: A specification language for service compositions interactions. In: C.S. Pasareanu, G. Salaün (eds.) Formal Aspects of Component Software, 9th International Symposium, FACS 2012, Mountain View, CA, USA, September 12-14, 2012. Revised Selected Papers, *LNCS*, vol. 7684, pp. 55–72. Springer (2012)
- 42. Blein, Y., Ledru, Y., du Bousquet, L., Groz, R.: Extending specification patterns for verification of parametric traces. In: S. Gnesi, N. Plat, P. Spoletini, P. Pelliccione (eds.) Proceedings of the 6th Conference on Formal Methods in Software Engineering, FormaliSE 2018, collocated with ICSE 2018, Gothenburg, Sweden, June 2, 2018, pp. 10–19. ACM (2018)
- 43. Bonakdarpour, B., Navabpour, S., Fischmeister, S.: Time-triggered runtime verification. Formal Methods in System Design **43**(1), 29–60 (2013)
- 44. Carle, P., Choppy, C., Kervarc, R.: Behaviour recognition using chronicles. In: Z. Duan, C.L. Ong (eds.) 5th IEEE International Symposium on Theoretical Aspects of Software Engineering, TASE 2011, Xi'an, China, 29-31 August 2011, pp. 100–107. IEEE Computer Society (2011)
- Carle, P., Choppy, C., Kervarc, R., Piel, A.: Handling breakdowns in unmanned aircraft systems. In: FM 2012: Formal Methods - 18th International Symposium - Doctoral Symposium, Paris, France, August 27-31, 2012. Proceedings (2012)

- Carle, P., Choppy, C., Kervarc, R., Piel, A.: Safety of unmanned aircraft systems facing multiple breakdowns. In: C. Choppy, J. Sun (eds.) 1st French Singaporean Workshop on Formal Methods and Applications, FSFMA 2013, July 15-16, 2013, Singapore, OASICS, vol. 31, pp. 86–91. Schloss Dagstuhl Leibniz-Zentrum fuer Informatik (2013)
- Cassar, I., Francalanza, A.: Runtime adaptation for actor systems.
 In: E. Bartocci, R. Majumdar (eds.) Runtime Verification 6th International Conference, RV 2015 Vienna, Austria, September 22-25, 2015. Proceedings, *LNCS*, vol. 9333, pp. 38–54. Springer (2015)
- Cassar, I., Francalanza, A.: On implementing a monitor-oriented programming framework for actor systems. In: E. Ábrahám, M. Huisman (eds.) Integrated Formal Methods - 12th International Conference, IFM 2016, Reykjavik, Iceland, June 1-5, 2016, Proceedings, LNCS, vol. 9681, pp. 176–192. Springer (2016)
- Cassar, I., Francalanza, A., Attard, D.P., Aceto, L., Ingólfsdóttir, A.: A generic instrumentation tool for Erlang. In: G. Reger, K. Havelund (eds.) RV-CuBES 2017. An International Workshop on Competitions, Usability, Benchmarks, Evaluation, and Standardisation for Runtime Verification Tools, September 15, 2017, Seattle, WA, USA, Kalpa Publications in Computing, vol. 3, pp. 48–54. EasyChair (2017)
- Cassar, I., Francalanza, A., Attard, D.P., Aceto, L., Ingólfsdóttir, A.:
 A suite of monitoring tools for Erlang. In: G. Reger, K. Havelund (eds.) RV-CuBES 2017, Kalpa Publications in Computing, vol. 3, pp. 41–47. EasyChair (2017)
- Cheikh, A.B., Blein, Y., Chehida, S., Vega, G., Ledru, Y., du Bousquet, L.: An environment for the partrap trace property language (tool demonstration). In: C. Colombo, M. Leucker (eds.) Runtime Verification 18th International Conference, RV 2018, Limassol, Cyprus, November 10-13, 2018, Proceedings, *LNCS*, vol. 11237, pp. 437–446. Springer (2018)
- 52. Cohen, S.: JTrek (2000). Developed by Compaq
- 53. Cok, D.R.: OpenJML: Software verification for Java 7 using JML, OpenJDK, and Eclipse. In: C. Dubois, D. Giannakopoulou, D. Méry (eds.) Proceedings 1st Workshop on Formal Integrated Development Environment, F-IDE 2014, Grenoble, France, April 6, 2014., EPTCS, vol. 149, pp. 79–92 (2014)
- Colombo, C., Falcone, Y.: First international summer school on runtime verification - as part of the ARVI COST action 1402.
 In: Y. Falcone, C. Sánchez (eds.) Runtime Verification - 16th International Conference, RV 2016, Madrid, Spain, September 23-30, 2016, Proceedings, LNCS, vol. 10012, pp. 17–20. Springer (2016)
- Colombo, C., Falcone, Y.: Organising LTL monitors over distributed systems with a global clock. Formal Methods in System Design 49(1-2), 109–158 (2016)
- Colombo, C., Pace, G.J.: Runtime verification using LARVA. In: G. Reger, K. Havelund (eds.) RV-CuBES 2017, Kalpa Publications in Computing, vol. 3, pp. 55–63. EasyChair (2017)
- Colombo, C., Pace, G.J., Schneider, G.: Dynamic event-based runtime monitoring of real-time and contextual properties. In: D.D. Cofer, A. Fantechi (eds.) FMICS 2008, *LNCS*, vol. 5596, pp. 135–149. Springer (2008)
- Colombo, C., Pace, G.J., Schneider, G.: LARVA safer monitoring of real-time java programs (tool paper). In: D.V. Hung, P. Krishnan (eds.) SEFM 2009, pp. 33–37. IEEE Computer Society (2009)
- DeAntoni, J., Mallet, F.: Timesquare: Treat your models with logical time. In: C.A. Furia, S. Nanz (eds.) TOOLS 2012, *LNCS*, vol. 7304, pp. 34–41. Springer (2012)
- Decker, N., Harder, J., Scheffel, T., Schmitz, M., Thoma, D.: Runtime monitoring with union-find structures. In: M. Chechik, J. Raskin (eds.) TACAS 2016, *LNCS*, vol. 9636, pp. 868–884. Springer (2016)

- Decker, N., Leucker, M., Thoma, D.: jUnit^{TV}-adding runtime verification to jUnit. In: G. Brat, N. Rungta, A. Venet (eds.) NFM 2013, LNCS, vol. 7871, pp. 459–464. Springer (2013)
- 62. Decker, N., Leucker, M., Thoma, D.: Monitoring modulo theories. STTT **18**(2), 205–225 (2016)
- Delahaye, M., Kosmatov, N., Signoles, J.: Common specification language for static and dynamic analysis of C programs. In: S.Y. Shin, J.C. Maldonado (eds.) SAC 2013, pp. 1230–1235. ACM (2013)
- Delgado, N., Gates, A.Q., Roach, S.: A taxonomy and catalog of runtime software-fault monitoring tools. IEEE Trans. Software Eng. 30(12), 859–872 (2004)
- Díaz, A., Merino, P., Salmerón, A.: Obtaining models for realistic mobile network simulations using real traces. IEEE Communications Letters 15(7), 782–784 (2011)
- Donzé, A.: Breach, A toolbox for verification and parameter synthesis of hybrid systems. In: T. Touili, B. Cook, P.B. Jackson (eds.) Computer Aided Verification, 22nd International Conference, CAV 2010, Edinburgh, UK, July 15-19, 2010. Proceedings, LNCS, vol. 6174, pp. 167–170. Springer (2010)
- 67. Donzé, A., Ferrère, T., Maler, O.: Efficient robust monitoring for STL. In: N. Sharygina, H. Veith (eds.) Computer Aided Verification - 25th International Conference, CAV 2013, Saint Petersburg, Russia, July 13-19, 2013. Proceedings, *LNCS*, vol. 8044, pp. 264–279. Springer (2013)
- Dou, W., Bianculli, D., Briand, L.: TemPsy-Check: a tool for modeldriven trace checking of pattern-based temporal properties. In: G. Reger, K. Havelund (eds.) RV-CuBES 2017, *Kalpa Publications* in Computing, vol. 3, pp. 64–70. EasyChair (2017)
- Dou, W., Bianculli, D., Briand, L.C.: A model-driven approach to trace checking of pattern-based temporal properties. In: 20th ACM/IEEE International Conference on Model Driven Engineering Languages and Systems, MODELS 2017, Austin, TX, USA, September 17-22, 2017, pp. 323–333. IEEE Computer Society (2017)
- Drabek, C., Weiss, G.: DANA description and analysis of networked applications. In: G. Reger, K. Havelund (eds.) RV-CuBES 2017, Kalpa Publications in Computing, vol. 3, pp. 71–80. EasyChair (2017)
- Drusinsky, D.: Modeling and Verification Using UML Statecharts: A Working Guide to Reactive System Design, Runtime Monitoring and Execution-based Model Checking. Newnes, Newton, MA, USA (2006)
- El-Hokayem, A., Falcone, Y.: Monitoring decentralized specifications. In: T. Bultan, K. Sen (eds.) Proceedings of the 26th ACM SIGSOFT International Symposium on Software Testing and Analysis, Santa Barbara, CA, USA, July 10 - 14, 2017, pp. 125–135. ACM (2017)
- El-Hokayem, A., Falcone, Y.: THEMIS: a tool for decentralized monitoring algorithms. In: T. Bultan, K. Sen (eds.) Proceedings of the 26th ACM SIGSOFT International Symposium on Software Testing and Analysis, Santa Barbara, CA, USA, July 10 - 14, 2017, pp. 372–375. ACM (2017)
- El-Hokayem, A., Falcone, Y.: On the monitoring of decentralized specifications: Semantics, properties, analysis, and simulation. ACM Trans. Softw. Eng. Methodol. 29(1), 1:1–1:57 (2020). DOI 10.1145/3355181
- Ellul, J., Pace, G.J.: Runtime verification of ethereum smart contracts. In: 14th European Dependable Computing Conference, EDCC 2018, Iaşi, Romania, September 10-14, 2018, pp. 158–163.
 IEEE Computer Society (2018)
- Falcone, Y.: You should better enforce than verify. In: H. Barringer, Y. Falcone, B. Finkbeiner, K. Havelund, I. Lee, G.J. Pace, G. Rosu, O. Sokolsky, N. Tillmann (eds.) Runtime Verification - First International Conference, RV 2010, St. Julians, Malta, November 1-4, 2010. Proceedings, *LNCS*, vol. 6418, pp. 89–105. Springer (2010)

- Falcone, Y.: Second school on runtime verification, as part of the arvi COST action 1402 - overview and reflections. In: Runtime Verification - 18th International Conference, RV 2018, Limassol, Cyprus, November 10-13, 2018, Proceedings, pp. 27–32 (2018). DOI 10.1007/978-3-030-03769-7_3
- Falcone, Y., Havelund, K., Reger, G.: A tutorial on runtime verification. In: M. Broy, D.A. Peled, G. Kalus (eds.) Engineering Dependable Software Systems, NATO SPS D: Information and Communication Security, vol. 34, pp. 141–175. IOS Press (2013)
- Falcone, Y., Krstić, S., Reger, G., Traytel, D.: A taxonomy for classifying runtime verification tools. In: International Conference on Runtime Verification, pp. 241–262. Springer (2018)
- Falcone, Y., Mariani, L., Rollet, A., Saha, S.: Runtime failure prevention and reaction. In: Bartocci and Falcone [22], pp. 103– 134. DOI 10.1007/978-3-319-75632-5_4
- Falcone, Y., Nickovic, D., Reger, G., Thoma, D.: Second international competition on runtime verification CRV 2015. In:
 E. Bartocci, R. Majumdar (eds.) RV 2015, *LNCS*, vol. 9333, pp. 405–422. Springer (2015)
- 82. Faymonville, P., Finkbeiner, B., Schledjewski, M., Schwenger, M., Stenger, M., Tentrup, L., Torfah, H.: Streamlab: Stream-based monitoring of cyber-physical systems. In: I. Dillig, S. Tasiran (eds.) Computer Aided Verification 31st International Conference, CAV 2019, New York City, NY, USA, July 15-18, 2019, Proceedings, Part I, LNCS, vol. 11561, pp. 421–431. Springer (2019)
- 83. Finkbeiner, B., Hahn, C., Stenger, M., Tentrup, L.: RVHyper: A runtime verification tool for temporal hyperproperties. In: Tools and Algorithms for the Construction and Analysis of Systems 24th International Conference, TACAS 2018, Held as Part of the European Joint Conferences on Theory and Practice of Software, ETAPS 2018, Thessaloniki, Greece, April 14-20, 2018, Proceedings, Part II, pp. 194–200 (2018)
- Francalanza, A., Aceto, L., Ingólfsdóttir, A.: Monitorability for the hennessy-milner logic with recursion. Formal Methods in System Design 51(1), 87–116 (2017)
- Francalanza, A., Pérez, J.A., Sánchez, C.: Runtime verification for decentralised and distributed systems. In: E. Bartocci, Y. Falcone (eds.) Lectures on Runtime Verification - Introductory and Advanced Topics, LNCS, vol. 10457, pp. 176–210. Springer (2018)
- Goldberg, A., Havelund, K.: Automated runtime verification with eagle. In: U. Ultes-Nitsche, J.C. Augusto, J. Barjis (eds.) Modelling, Simulation, Verification and Validation of Enterprise Information Systems, Proceedings of the 3rd International Workshop on Modelling, Simulation, Verification and Validation of Enterprise Information Systems, MSVVEIS 2005, In conjunction with ICEIS 2005, Miami, FL, USA, May 2005. INSTICC Press (2005)
- 87. Gorostiaga, F., Sánchez, C.: Striver: Stream runtime verification for real-time event-streams. In: C. Colombo, M. Leucker (eds.) Runtime Verification - 18th International Conference, RV 2018, Limassol, Cyprus, November 10-13, 2018, Proceedings, *LNCS*, vol. 11237, pp. 282–298. Springer (2018)
- 88. Goubault-Larrecq, J., Lachance, J.: On the complexity of monitoring orchids signatures, and recurrence equations. Formal Methods in System Design **53**(1), 6–32 (2018)
- Goubault-Larrecq, J., Olivain, J.: A smell of orchids. In: M. Leucker (ed.) Runtime Verification, 8th International Workshop, RV 2008, Budapest, Hungary, March 30, 2008. Selected Papers, LNCS, vol. 5289, pp. 1–20. Springer (2008)
- Groce, A., Havelund, K., Smith, M.H.: From scripts to specifications: the evolution of a flight software testing effort. In: J. Kramer, J. Bishop, P.T. Devanbu, S. Uchitel (eds.) Proceedings of the 32nd ACM/IEEE International Conference on Software Engineering Volume 2, ICSE 2010, Cape Town, South Africa, 1-8 May 2010, pp. 129–138. ACM (2010)
- Hallé, S.: When RV meets CEP. In: Y. Falcone, C. Sánchez (eds.)
 RV 2016, LNCS, vol. 10012, pp. 68–91. Springer (2016)

- Hallé, S., Khoury, R.: Event stream processing with BeepBeep
 In: G. Reger, K. Havelund (eds.) RV-CuBES 2017, Kalpa Publications in Computing, vol. 3, pp. 81–88. EasyChair (2017)
- 93. Havelund, K.: Runtime verification of C programs. In: K. Suzuki, T. Higashino, A. Ulrich, T. Hasegawa (eds.) Testing of Software and Communicating Systems, 20th IFIP TC 6/WG 6.1 International Conference, TestCom 2008, 8th International Workshop, FATES 2008, Tokyo, Japan, June 10-13, 2008, Proceedings, LNCS, vol. 5047, pp. 7–22. Springer (2008)
- Havelund, K.: Rule-based runtime verification revisited. STTT 17(2), 143–170 (2015)
- 95. Havelund, K., Leucker, M., Reger, G., Stolz, V.: A shared challenge in behavioural specification (Dagstuhl seminar 17462). Dagstuhl Reports **7**(11), 59–85 (2017)
- 96. Havelund, K., Peled, D.: Bdds on the run. In: T. Margaria, B. Steffen (eds.) Leveraging Applications of Formal Methods, Verification and Validation. Industrial Practice 8th International Symposium, ISoLA 2018, Limassol, Cyprus, November 5-9, 2018, Proceedings, Part IV, LNCS, vol. 11247, pp. 58–69. Springer (2018)
- Havelund, K., Peled, D.: Efficient runtime verification of first-order temporal properties. In: M. Gallardo, P. Merino (eds.) Model Checking Software - 25th International Symposium, SPIN 2018, Malaga, Spain, June 20-22, 2018, Proceedings, *LNCS*, vol. 10869, pp. 26–47. Springer (2018)
- Havelund, K., Peled, D.: Runtime verification: From propositional to first-order temporal logic. In: C. Colombo, M. Leucker (eds.) Runtime Verification - 18th International Conference, RV 2018, Limassol, Cyprus, November 10-13, 2018, Proceedings, *LNCS*, vol. 11237, pp. 90–112. Springer (2018)
- Havelund, K., Peled, D., Ulus, D.: First order temporal logic monitoring with bdds. In: 2017 Formal Methods in Computer Aided Design (FMCAD), pp. 116–123 (2017)
- 100. Havelund, K., Peled, D., Ulus, D.: Dejavu: A monitoring tool for first-order temporal logic. In: 3rd Workshop on Monitoring and Testing of Cyber-Physical Systems, MT@CPSWeek 2018, Porto, Portugal, April 10, 2018, pp. 12–13. IEEE (2018)
- 101. Havelund, K., Reger, G.: Runtime verification logics A language design perspective. In: Models, Algorithms, Logics and Tools -Essays Dedicated to Kim Guldstrand Larsen on the Occasion of His 60th Birthday, pp. 310–338 (2017)
- Havelund, K., Rosu, G.: Monitoring java programs with java pathexplorer. Electr. Notes Theor. Comput. Sci. 55(2), 200–217 (2001)
- 103. Havelund, K., Rosu, G.: Synthesizing monitors for safety properties. In: J. Katoen, P. Stevens (eds.) Tools and Algorithms for the Construction and Analysis of Systems, 8th International Conference, TACAS 2002, Held as Part of the Joint European Conference on Theory and Practice of Software, ETAPS 2002, Grenoble, France, April 8-12, 2002, Proceedings, LNCS, vol. 2280, pp. 342–356. Springer (2002)
- 104. Havelund, K., Rosu, G.: Efficient monitoring of safety properties. STTT 6(2), 158–173 (2004)
- Havelund, K., Rosu, G.: An overview of the runtime verification tool java pathexplorer. Formal Methods in System Design 24(2), 189–215 (2004)
- 106. Jakse, R., Falcone, Y., Méhaut, J., Pouget, K.: Interactive runtime verification when interactive debugging meets runtime verification. In: 28th IEEE International Symposium on Software Reliability Engineering, ISSRE 2017, Toulouse, France, October 23-26, 2017, pp. 182–193. IEEE Computer Society (2017). DOI 10.1109/ISSRE.2017.19. URL https://doi.org/10.1109/ISSRE.2017.19
- 107. Jin, D., Meredith, P.O., Lee, C., Rosu, G.: JavaMOP: Efficient parametric runtime monitoring framework. In: M. Glinz, G.C. Murphy, M. Pezzè (eds.) ICSE 2012, pp. 1427–1430. IEEE Computer Society (2012)

- 108. Kane, A.: Runtime monitoring for safety-critical embedded systems. Ph.D. thesis, Carnegie Mellon University, Pittsburgh, USA (2015). URL https://dx.doi.org/10.1184/R1/6721376.v1
- 109. Kane, A., Chowdhury, O., Datta, A., Koopman, P.: A case study on runtime monitoring of an autonomous research vehicle (ARV) system. In: E. Bartocci, R. Majumdar (eds.) Runtime Verification-6th International Conference, RV 2015 Vienna, Austria, September 22-25, 2015. Proceedings, LNCS, vol. 9333, pp. 102–117. Springer (2015)
- 110. Kauffman, S., Fischmeister, S.: Event stream abstraction using nfer: demo abstract. In: X. Liu, P. Tabuada, M. Pajic, L. Bushnell (eds.) Proceedings of the 10th ACM/IEEE International Conference on Cyber-Physical Systems, ICCPS 2019, Montreal, QC, Canada, April 16-18, 2019, pp. 332–333. ACM (2019)
- 111. Kauffman, S., Havelund, K., Joshi, R.: nfer A notation and system for inferring event stream abstractions. In: Y. Falcone, C. Sánchez (eds.) Runtime Verification 16th International Conference, RV 2016, Madrid, Spain, September 23-30, 2016, Proceedings, *LNCS*, vol. 10012, pp. 235–250. Springer (2016)
- Kauffman, S., Havelund, K., Joshi, R., Fischmeister, S.: Inferring event stream abstractions. Formal Methods in System Design 53(1), 54–82 (2018)
- 113. Kiczales, G., Hilsdale, E., Hugunin, J., Kersten, M., Palm, J., Griswold, W.G.: An overview of aspectj. In: J.L. Knudsen (ed.) ECOOP 2001 Object-Oriented Programming, 15th European Conference, Budapest, Hungary, June 18-22, 2001, Proceedings, *LNCS*, vol. 2072, pp. 327–353. Springer (2001)
- 114. Leucker, M., Sánchez, C., Scheffel, T., Schmitz, M., Schramm, A.: Tessla: runtime verification of non-synchronized real-time streams. In: H.M. Haddad, R.L. Wainwright, R. Chbeir (eds.) Proceedings of the 33rd Annual ACM Symposium on Applied Computing, SAC 2018, Pau, France, April 09-13, 2018, pp. 1925–1933. ACM (2018)
- Leucker, M., Schallhart, C.: A brief account of runtime verification.
 J. Log. Algebr. Program. 78(5), 293–303 (2009)
- Lourenço, J.M., Fiedor, J., Krena, B., Vojnar, T.: Discovering concurrency errors. In: E. Bartocci, Y. Falcone (eds.) Lectures on Runtime Verification - Introductory and Advanced Topics, *LNCS*, vol. 10457, pp. 34–60. Springer (2018)
- Luo, Q., Zhang, Y., Lee, C., Jin, D., Meredith, P.O., Serbanuta, T., Rosu, G.: RV-Monitor: efficient parametric runtime verification with simultaneous properties. In: B. Bonakdarpour, S.A. Smolka (eds.) RV 2014, *LNCS*, vol. 8734, pp. 285–300. Springer (2014)
- Mariani, L., Pastore, F., Pezzè, M.: Dynamic analysis for diagnosing integration faults. IEEE Trans. Software Eng. 37(4), 486–508 (2011)
- Meredith, P.O., Jin, D., Griffith, D., Chen, F., Rosu, G.: An overview of the MOP runtime verification framework. STTT 14(3), 249–289 (2012)
- Milewicz, R., Vanka, R., Tuck, J., Quinlan, D., Pirkelbauer, P.: Lightweight runtime checking of C programs with RTC. Comput. Lang. Syst. Str. 45, 191–203 (2016)
- Moosbrugger, P., Rozier, K.Y., Schumann, J.: R2U2: monitoring and diagnosis of security threats for unmanned aerial systems. Form. Methods Sys. Des. 51(1), 31–61 (2017)
- 122. Navabpour, S., Joshi, Y., Wu, C.W.W., Berkovich, S., Medhat, R., Bonakdarpour, B., Fischmeister, S.: RiTHM: a tool for enabling time-triggered runtime verification for C programs. In: B. Meyer, L. Baresi, M. Mezini (eds.) ESEC/FSE 2013, pp. 603–606. ACM (2013)
- 123. Olivain, J., Goubault-Larrecq, J.: The orchids intrusion detection tool. In: K. Etessami, S.K. Rajamani (eds.) Computer Aided Verification, 17th International Conference, CAV 2005, Edinburgh, Scotland, UK, July 6-10, 2005, Proceedings, *LNCS*, vol. 3576, pp. 286–290. Springer (2005)

- 124. Pastore, F., Mariani, L.: AVA: supporting debugging with failure interpretations. In: Sixth IEEE International Conference on Software Testing, Verification and Validation, ICST 2013, Luxembourg, Luxembourg, March 18-22, 2013, pp. 416–421. IEEE Computer Society (2013)
- 125. Pastore, F., Mariani, L., Goffi, A., Oriol, M., Wahler, M.: Dynamic analysis of upgrades in C/C++ software. In: 23rd IEEE International Symposium on Software Reliability Engineering, ISSRE 2012, Dallas, TX, USA, November 27-30, 2012, pp. 91–100. IEEE Computer Society (2012)
- 126. Pastore, F., Mariani, L., Goffi, A., Oriol, M., Wahler, M.: RADAR: dynamic analysis of upgrades in C/C++ software. In: H. Chockler, D. Kroening, L. Mariani, N. Sharygina (eds.) Validation of Evolving Software, pp. 85–105. Springer (2015)
- 127. Piel, A.: Reconnaissance de comportements complexes par traitement en ligne de flux d'événements. (Online event flow processing for complex behaviour recognition). Ph.D. thesis, Paris 13 University, Villetaneuse, Saint-Denis, Bobigny, France (2014). URL https://tel.archives-ouvertes.fr/tel-01262245
- Pinisetty, S., Falcone, Y., Jéron, T., Marchand, H.: Tipex: A tool chain for timed property enforcement during execution. In: E. Bartocci, R. Majumdar (eds.) Runtime Verification 6th International Conference, RV 2015 Vienna, Austria, September 22-25, 2015.
 Proceedings, LNCS, vol. 9333, pp. 306–320. Springer (2015)
- Pinisetty, S., Falcone, Y., Jéron, T., Marchand, H., Rollet, A., Nguena-Timo, O.: Runtime enforcement of timed properties revisited. Formal Methods in System Design 45(3), 381–422 (2014)
- 130. Pnueli, A., Zaks, A.: PSL model checking and run-time verification via testers. In: J. Misra, T. Nipkow, E. Sekerinski (eds.) FM 2006: Formal Methods, 14th International Symposium on Formal Methods, Hamilton, Canada, August 21-27, 2006, Proceedings, *LNCS*, vol. 4085, pp. 573–586. Springer (2006). DOI 10.1007/11813040_38
- 131. Pnueli, A., Zaks, A.: On the merits of temporal testers. In: O. Grumberg, H. Veith (eds.) 25 Years of Model Checking -History, Achievements, Perspectives, *LNCS*, vol. 5000, pp. 172– 195. Springer (2008)
- Rapin, N.: Reactive property monitoring of hybrid systems with aggregation. In: Y. Falcone, C. Sánchez (eds.) Runtime Verification 16th International Conference, RV 2016, Madrid, Spain, September 23-30, 2016, Proceedings, *LNCS*, vol. 10012, pp. 447–453. Springer (2016)
- 133. Rapin, N.: ARTiMon monitoring tool, the time domains. In: G. Reger, K. Havelund (eds.) RV-CuBES 2017, *Kalpa Publications in Computing*, vol. 3, pp. 106–122. EasyChair (2017)
- 134. Raszyk, M., Basin, D., Traytel, D.: Multi-head monitoring of metric dynamic logic. In: D.V. Hung, O. Sokolsky (eds.) ATVA 2020, LNCS, vol. 12302. Springer (2020). To appear.
- Raszyk, M., Basin, D.A., Krstic, S., Traytel, D.: Multi-head monitoring of metric temporal logic. In: Y. Chen, C. Cheng, J. Esparza (eds.) ATVA 2019, *LNCS*, vol. 11781, pp. 151–170. Springer (2019)
- Reger, G.: An overview of MarQ. In: Y. Falcone, C. Sánchez (eds.)
 RV 2016, LNCS, vol. 10012, pp. 498–503. Springer (2016)
- 137. Reger, G.: A report of RV-CuBES 2017. In: G. Reger, K. Havelund (eds.) RV-CuBES 2017, *Kalpa Publications in Computing*, vol. 3, pp. 1–9. EasyChair (2017)
- Reger, G., Cruz, H.C., Rydeheard, D.E.: MarQ: monitoring at runtime with QEA. In: C. Baier, C. Tinelli (eds.) TACAS 2015, LNCS, vol. 9035, pp. 596–610. Springer (2015)
- Reger, G., Hallé, S., Falcone, Y.: Third international competition on runtime verification - CRV 2016. In: Y. Falcone, C. Sánchez (eds.) RV 2016, LNCS, vol. 10012, pp. 21–37. Springer (2016)
- 140. Reger, G., Havelund, K. (eds.): RV-CuBES 2017. An International Workshop on Competitions, Usability, Benchmarks, Evaluation, and Standardisation for Runtime Verification Tools, *Kalpa Publi*cations in Computing, vol. 3. EasyChair (2017)

- Reinbacher, T., Rozier, K.Y., Schumann, J.: Temporal-logic based runtime observer pairs for system health management of real-time systems. In: E. Ábrahám, K. Havelund (eds.) TACAS 2014, *LNCS*, vol. 8413, pp. 357–372. Springer (2014)
- 142. Renard, M., Rollet, A., Falcone, Y.: GREP: games for the runtime enforcement of properties. In: N. Yevtushenko, A.R. Cavalli, H. Yenigün (eds.) Testing Software and Systems 29th IFIP WG 6.1 International Conference, ICTSS 2017, St. Petersburg, Russia, October 9-11, 2017, Proceedings, *LNCS*, vol. 10533, pp. 259–275. Springer (2017). DOI 10.1007/978-3-319-67549-7_16
- 143. Riganelli, O., Micucci, D., Mariani, L.: Policy enforcement with proactive libraries. In: 12th IEEE/ACM International Symposium on Software Engineering for Adaptive and Self-Managing Systems, SEAMS@ICSE 2017, Buenos Aires, Argentina, May 22-23, 2017, pp. 182–192. IEEE Computer Society (2017)
- 144. Riganelli, O., Micucci, D., Mariani, L.: Increasing the reusability of enforcers with lifecycle events. In: T. Margaria, B. Steffen (eds.) Leveraging Applications of Formal Methods, Verification and Validation. Industrial Practice - 8th International Symposium, ISoLA 2018, Limassol, Cyprus, November 5-9, 2018, Proceedings, Part IV, LNCS, vol. 11247, pp. 51–57. Springer (2018)
- Salmerón, A.: Model checking techniques for runtime testing and qos analysis. Ph.D. thesis
- 146. Sánchez, C.: Online and offline stream runtime verification of synchronous systems. In: C. Colombo, M. Leucker (eds.) Runtime Verification - 18th International Conference, RV 2018, Limassol, Cyprus, November 10-13, 2018, Proceedings, *LNCS*, vol. 11237, pp. 138–163. Springer (2018)
- 147. Sánchez, C., Schneider, G., Ahrendt, W., Bartocci, E., Bianculli, D., Colombo, C., Falcone, Y., Francalanza, A., Krstic, S., Lourenço, J.M., Nickovic, D., Pace, G.J., Rufino, J., Signoles, J., Traytel, D., Weiss, A.: A survey of challenges for runtime verification from advanced application domains (beyond software). Formal Methods Syst. Des. 54(3), 279–335 (2019). DOI 10.1007/s10703-019-00337-w
- 148. Santos, J.F., Jensen, T., Rezk, T., Schmitt, A.: Hybrid typing of secure information flow in a javascript-like language. In: P. Ganty, M. Loreti (eds.) Trustworthy Global Computing - 10th International Symposium, TGC 2015, Madrid, Spain, August 31 -September 1, 2015 Revised Selected Papers, *LNCS*, vol. 9533, pp. 63–78. Springer (2015)
- Schumann, J., Moosbrugger, P., Rozier, K.Y.: Runtime analysis with R2U2: A tool exhibition report. In: Y. Falcone, C. Sánchez (eds.) RV 2016, LNCS, vol. 10012, pp. 504–509. Springer (2016)
- Serebryany, K., Bruening, D., Potapenko, A., Vyukov, D.: Addresssanitizer: A fast address sanity checker. In: G. Heiser, W.C. Hsieh (eds.) 2012 USENIX Annual Technical Conference, Boston, MA, USA, June 13-15, 2012, pp. 309–318. USENIX Association (2012)
- Seyster, J., Dixit, K., Huang, X., Grosu, R., Havelund, K., Smolka, S.A., Stoller, S.D., Zadok, E.: Interaspect: aspect-oriented instrumentation with GCC. Formal Methods in System Design 41(3), 295–320 (2012)
- 152. Signoles, J., Kosmatov, N., Vorobyov, K.: E-ACSL, a runtime verification tool for safety and security of C programs (tool paper). In: G. Reger, K. Havelund (eds.) RV-CuBES 2017, Kalpa Publications in Computing, vol. 3, pp. 164–173. EasyChair (2017)

- Song, D., Lettner, J., Rajasekaran, P., Na, Y., Volckaert, S., Larsen, P., Franz, M.: Sok: Sanitizing for security. CoRR abs/1806.04355 (2018)
- 154. Soueidi, C., Kassem, A., Falcone, Y.: BISM: bytecode-level instrumentation for software monitoring. In: Runtime Verification 20th International Conference, RV 2020, Los Angeles, CA, USA, October 6-9, 2020, Proceedings, pp. 323–335 (2020). DOI 10.1007/978-3-030-60508-7_18
- 155. Stoller, S.D., Bartocci, E., Seyster, J., Grosu, R., Havelund, K., Smolka, S.A., Zadok, E.: Runtime verification with state estimation. In: S. Khurshid, K. Sen (eds.) Runtime Verification Second International Conference, RV 2011, San Francisco, CA, USA, September 27-30, 2011, Revised Selected Papers, *LNCS*, vol. 7186, pp. 193–207. Springer (2011). DOI 10.1007/978-3-642-29860-8_15. URL https://doi.org/10.1007/978-3-642-29860-8_15
- Szekeres, L., Payer, M., Wei, T., Song, D.: Sok: Eternal war in memory. In: 2013 IEEE Symposium on Security and Privacy, SP 2013, Berkeley, CA, USA, May 19-22, 2013, pp. 48–62. IEEE Computer Society (2013)
- 157. Ulus, D.: Montre: A tool for monitoring timed regular expressions. In: R. Majumdar, V. Kuncak (eds.) Computer Aided Verification -29th International Conference, CAV 2017, Heidelberg, Germany, July 24-28, 2017, Proceedings, Part I, LNCS, vol. 10426, pp. 329–335. Springer (2017)
- Ulus, D.: Sequential circuits from regular expressions revisited. CoRR abs/1801.08979 (2018)
- Ulus, D.: Online monitoring of metric temporal logic using sequential networks. CoRR abs/1901.00175 (2019)
- 160. Úlus, D., Ferrère, T., Asarin, E., Maler, O.: Timed pattern matching. In: A. Legay, M. Bozga (eds.) Formal Modeling and Analysis of Timed Systems - 12th International Conference, FORMATS 2014, Florence, Italy, September 8-10, 2014. Proceedings, *LNCS*, vol. 8711, pp. 222–236. Springer (2014)
- 161. Ulus, D., Ferrère, T., Asarin, E., Maler, O.: Online timed pattern matching using derivatives. In: M. Chechik, J. Raskin (eds.) Tools and Algorithms for the Construction and Analysis of Systems 22nd International Conference, TACAS 2016, Held as Part of the European Joint Conferences on Theory and Practice of Software, ETAPS 2016, Eindhoven, The Netherlands, April 2-8, 2016, Proceedings, LNCS, vol. 9636, pp. 736–751. Springer (2016)
- 162. van der Veen, V., dutt-Sharma, N., Cavallaro, L., Bos, H.: Memory errors: The past, the present, and the future. In: D. Balzarotti, S.J. Stolfo, M. Cova (eds.) Research in Attacks, Intrusions, and Defenses 15th International Symposium, RAID 2012, Amsterdam, The Netherlands, September 12-14, 2012. Proceedings, LNCS, vol. 7462, pp. 86–106. Springer (2012)
- 163. Walkinshaw, N., Taylor, R., Derrick, J.: Inferring extended finite state machine models from software executions. Empirical Software Engineering 21(3), 811–853 (2016)
- 164. Wang, L., Stoller, S.D.: Accurate and efficient runtime detection of atomicity errors in concurrent programs. In: J. Torrellas, S. Chatterjee (eds.) Proceedings of the ACM SIGPLAN Symposium on Principles and Practice of Parallel Programming, PPOPP 2006, New York, New York, USA, March 29-31, 2006, pp. 137–146. ACM (2006)
- Wang, L., Stoller, S.D.: Runtime analysis of atomicity for multithreaded programs. IEEE Trans. Software Eng. 32(2), 93–110 (2006)